AFRICA ENERGY CORP

Significant Discovery with Low-Risk Upside

June 2019



Corporate Profile



- Independent oil and gas exploration company
- Focused on under-explored regions in Africa
- Backed by Lundin Group
- Proven technical team from Energy Africa / Tullow Oil
- Near-term high-impact exploration assets
- Recent major discovery offshore South Africa



| Corporate Snapshot | | |
|----------------------|--------------------------------------|--|
| AFE/AEC | TSX-V/First North Ticker | |
| C\$0.215 SEK 1.57 | Share Price at June 10, 2019 | |
| 683.9 | Common Shares (million) | |
| 45.0 | Stock Options (million) | |
| \$110.9 | Market Cap (US\$ million) | |
| \$0 | Debt (US\$) | |
| \$3.6 ⁽¹⁾ | Cash at Mar. 31, 2019 (US\$ million) | |
| 9 | Number of Employees | |

| Asset F | ootprint | |
|-------------------|----------------------------------|-------------------------------|
| | AFRICA ENERGY PEL 37 • Windhoek | |
| | NAMIBIA | BOTSWANA Gaborone |
| | Luderitz | |
| / | | Bloemfontein |
| | AFR ENE BLO | DCK |
| | | SOUTH |
| South | | AFRICA |
| Atlantic Ocean | Cape R | own Mossel Bay Port Elizabeth |
| | BL(| DCK 1/12B |

| Equity Research | | | |
|---------------------|--------|---------------------|--|
| Pareto Securities | London | Shahin Amini | |
| Numis Securities | London | Thomas Martin | |
| SpareBank 1 Markets | Oslo | Teodor Sveen-Nilsen | |
| Canaccord Genuity | London | Charlie Sharp | |

(1) In addition, the Company's net portion of cash and escrow in Main Street 1549 to fund future 11B/12B exploration was \$15.4 million.

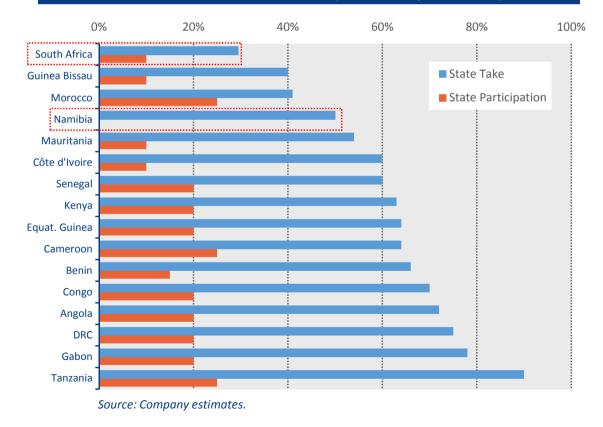
Slide 2 Africa Energy | June 2019

Building an African Champion

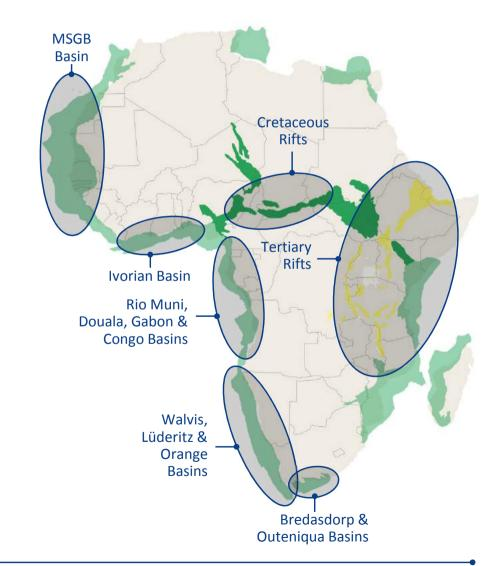


- Focused on frontier regions in Africa
- Prefer offshore, non-operated minority interests
- Targeting countries with attractive commercial terms

Net State Take & Participation by Country

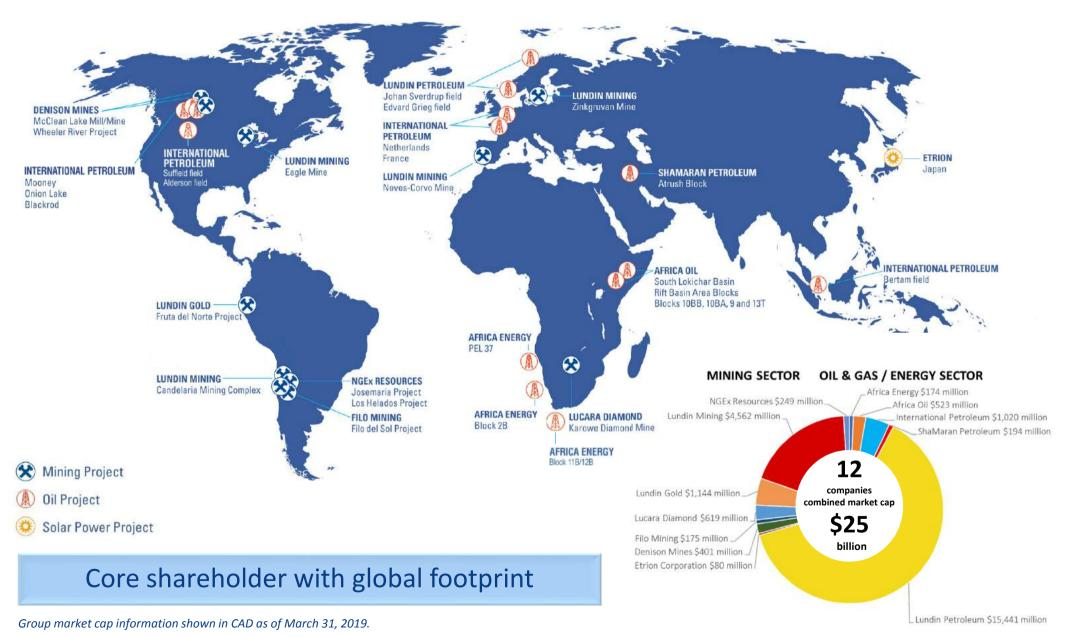


New Venture Focus Areas



Lundin Group of Companies





Lundin Group in Africa





Mining Project

Oil Project

Lundin investment in Africa exceeds \$5 billion

Slide 5

Non-Executive Directors





Ashley Heppenstall, Chairman

- Advisor to the Lundin family and Director of several Lundin Group companies
- Previously President and CEO of Lundin Petroleum AB



Keith Hill, Director

- President and CEO of Africa Oil Corp.
- Director of several Lundin Group companies



John Bentley, Director

- Senior Independent Director for several listed oil and gas companies
- Previously Chairman of Faroe Petroleum plc and CEO of Energy Africa Ltd.



Ian Gibbs, Director

- CFO of Africa Oil Corp.
- Director of several Lundin Group companies



Adam Lundin, Director

- President and CEO of Filo Mining Corp.
- Previously Co-Head of the London office for Pareto Securities Ltd.

Seasoned oil and gas veterans that know how to create value

Slide 6 Africa Energy | June 2019

Senior Management






Garrett Soden, President, CEO and Director

- Senior Executive and Board Member with the Lundin Group for over a decade
- Director of several listed natural resource companies
- BSc from London School of Economics and MBA from Columbia Business School



Jan Maier, Vice President Exploration

- 33 years experience in African new venture exploration
- Previously New Business Development Manager and Exploration Manager for the African region at Tullow Oil plc and Energy Africa Ltd.



Jeromie Kufflick, Chief Financial Officer

- 19 years financial experience in oil and gas industry
- Canadian Chartered Accountant
- Previously Corporate Controller for Africa Oil Corp.



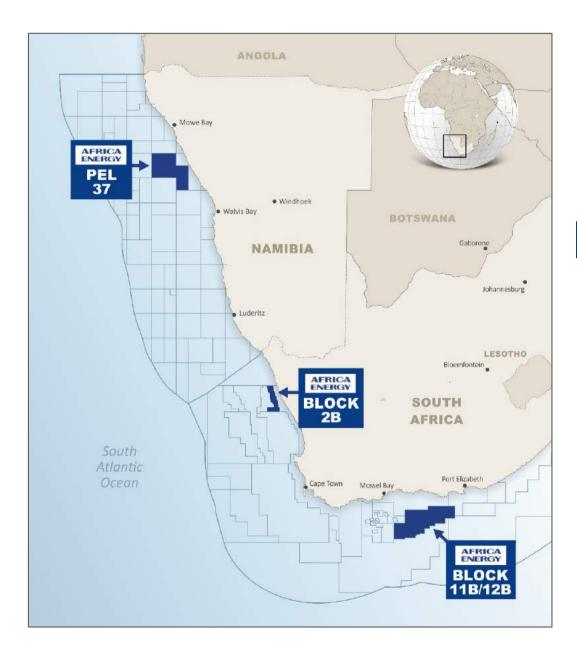


Strong management team with regional and sector expertise

Slide 7 Africa Energy | June 2019

Asset Overview





Block 11B/12B, offshore South Africa

- 4.9% effective interest
- Operated by Total SA
- Discovery with over 1 Bboe potential*
- Low-risk upside with large prospects to drill

Block 2B, offshore South Africa

- 90% participating interest
- Operated by Africa Energy
- Proven oil basin with existing discovery
- Farmout process with potential well in 2020

PEL 37, offshore Namibia

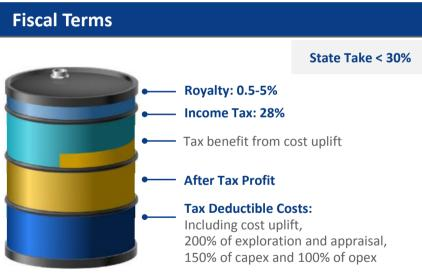
- 10% effective interest
- Operated by Tullow Oil
- Cormorant-1 proved the play and source
- Waiting for success at nearby Osprey Prospect

^{*}Resource numbers obtained from third party public disclosure and have not been subject to independent audit by the Company.

South Africa Overview Attractive Location / Fiscal Terms

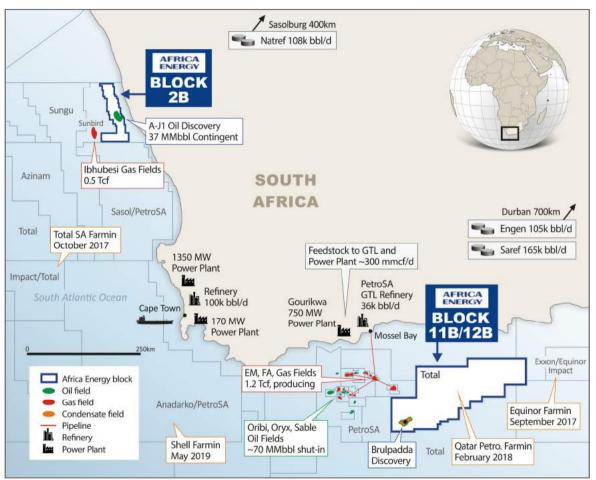






State and Black Economic Empowerment (BEE) Participation:

• 10% State back-in rights / 10% BEE participation rights



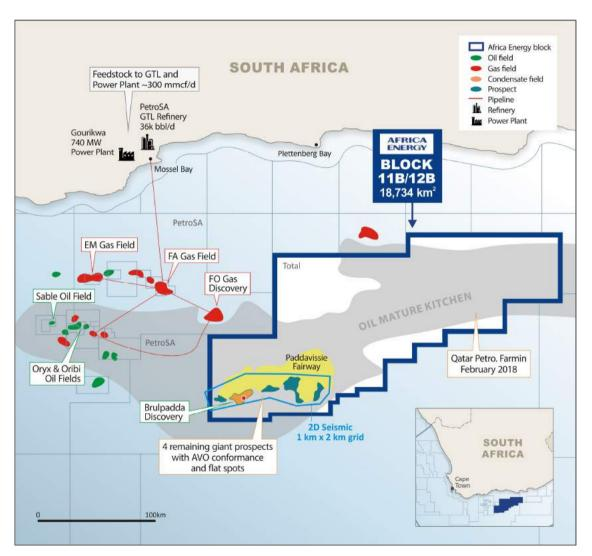
Blocks 2B and 11B/12B have existing discoveries and nearby infrastructure

South Africa Block 11B/12B Significant Discovery with Low-Risk Upside



- Major condensate and light oil discovery
- Four Paddavissie and Deep Prospects de-risked
- Massive acreage position with substantial upside

| Asset Summary | |
|----------------------------|-----------------------------------------------------------------|
| AEC effective interest | 4.9% |
| Partners | Total (operator with 45%), Qatar Petroleum (25%), CNRL (20%) |
| Basin | Outeniqua Basin |
| First well | Brulpadda 1-AX re-entry well |
| Rig release date | February 13, 2019 |
| Water depth | 1,432 m |
| Resources | 1 Bboe ⁽¹⁾ |
| Well cost estimate | ~\$154 MM |
| Play type | Submarine fan |
| Min. commercial field size | ~350 MMbbl at \$60/bbl (2) |
| Forward work program | Phase 2 of 3D seismic (Dec. '19) + up to 4 wells (Q1 '20) |
| Potential next well | Luiperd-1 |
| Next well prospect size | > 500 MMboe ⁽¹⁾ |

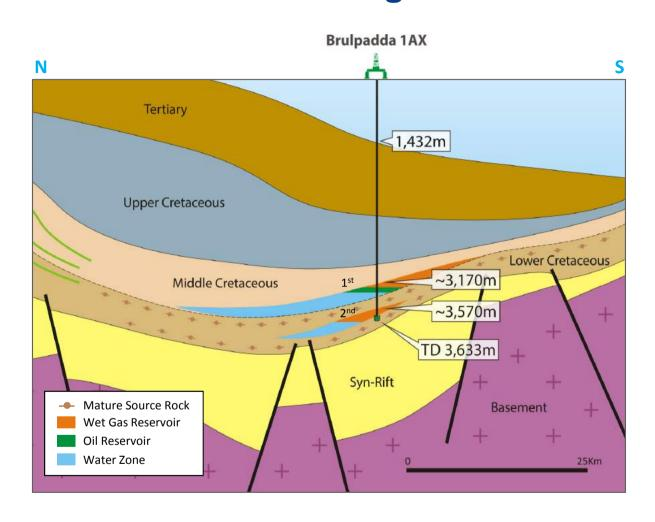


(1) Resource numbers obtained from third party public disclosure and have not been subject to independent audit by the Company. (2) Company estimate.

Slide 10

South Africa Block 11B/12B Gas Condensate and Light Oil Discovered





French Major states, "Total has opened a new world-class gas and oil play and is well positioned to test several follow-on prospects"

Paddavissie Objective (1st - Primary)

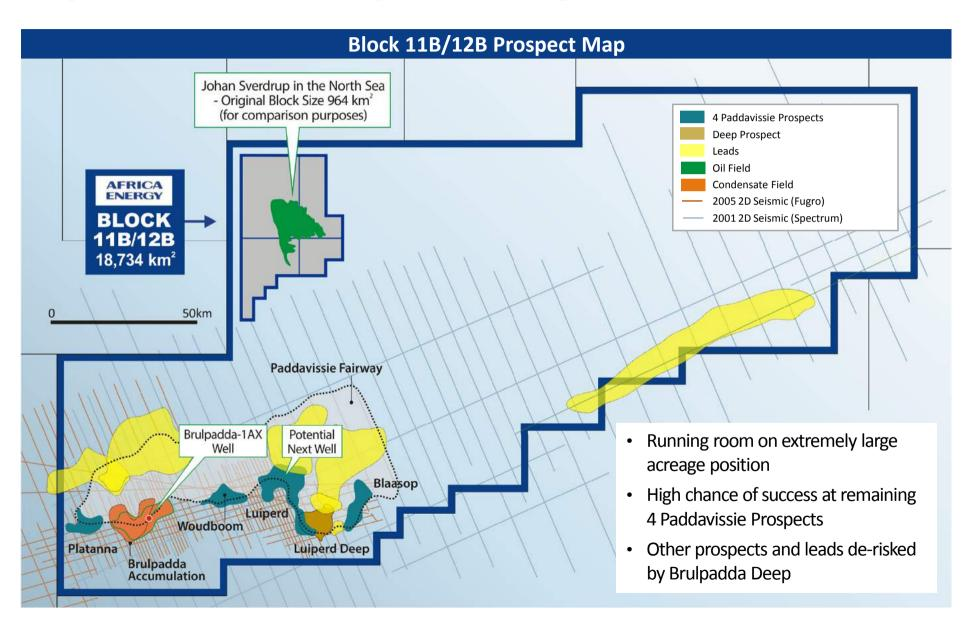
- 34 meters of gas condensate pay + oil pay
- High productivity anticipated given high net to gross and quality of reservoirs
- Significantly de-risks remaining 4
 Paddavissie Prospects
- Amplitude Variations with Offset (AVO) conformance to structure and flat spots on Paddavissie Prospects

Deep Objective (2nd - Secondary)

- 23 meters of gas condensate pay
- High productivity anticipated given high net to gross and quality of reservoirs
- De-risks other prospects and leads
- No oil water contact encountered

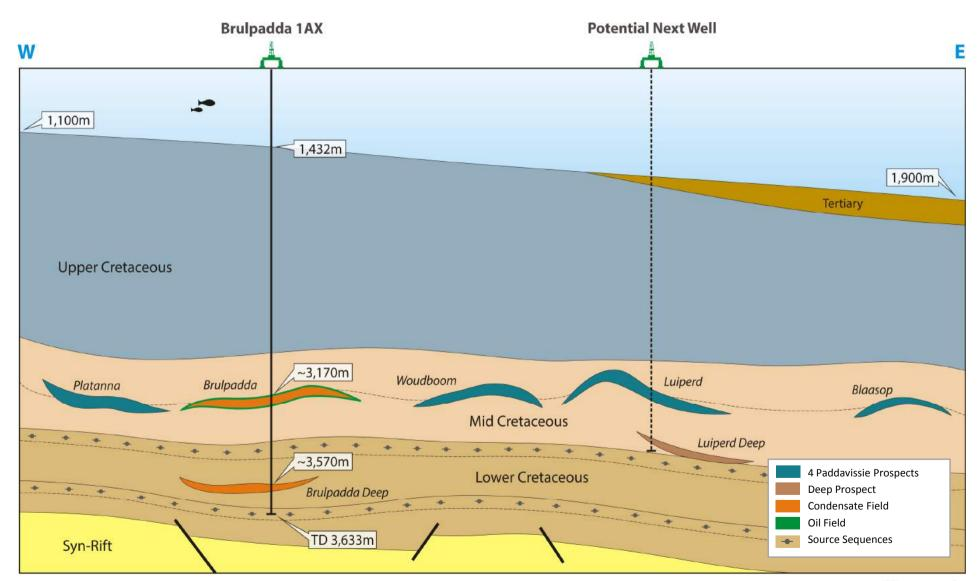
South Africa Block 11B/12B Huge Block with Plenty of Running Room





South Africa Block 11B/12B Substantial Follow-On Potential Across Paddavissie Fairway





Not to scale

South Africa Block 11B/12BWhy is Gas Condensate Valuable?

AFRICA ENERGY

- One of the lightest and most valuable crude oils
- Trades at a premium to Brent
- Produces products like petrol, jet fuel, diesel and heating fuels
- Also used to produce synthetic materials
- Requires less refining
- Easy to transport

CONDENSATE IS A LIGHT OIL

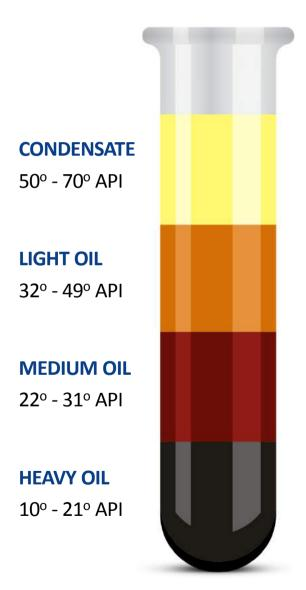










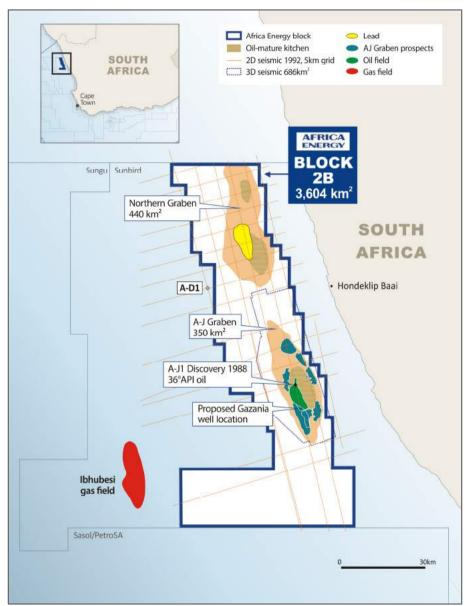


South Africa Block 2B Proven Oil Basin



- A-J1 oil discovery in 1988 flowed high-quality oil to surface (36° API)
- Near-term low-risk exploration well planned updip from discovery
- Analogous to Lokichar Basin (Kenya) and Albertine Graben (Uganda)

| Asset Summary | |
|----------------------------|-----------------------------------|
| AEC participating interest | 90% (operator) |
| Partners | Crown Energy AB (10%) |
| Basin | Orange Basin |
| First well | Gazania-1 |
| Planned spud date | Timing depends on farmout |
| Water depth | 150 m |
| First well prospect size | 349 MMbbl ⁽¹⁾ |
| Well cost estimate | ~\$18 MM |
| Play type | Rift basin |
| Min. commercial field size | < 50 MMbbl at \$60/bbl (2) |
| Work program to date | 686 km ² of 3D seismic |
| Seismic data | 3D survey by Western Geco 2013 |
| Past costs to date | \$14 MM |



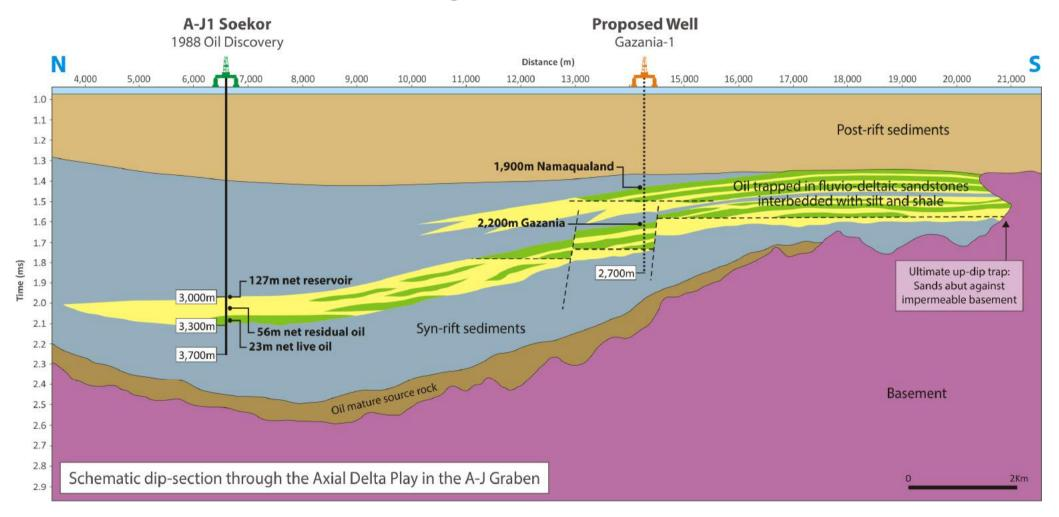
(1) Best Estimate Prospective Resources - 200 MMbbl have been subject to resource assessment by qualified third party resource auditor.

(2) Company estimate.

Slide 15 Africa Energy | June 2019

South Africa Block 2B A-J Graben Axial Delta Play

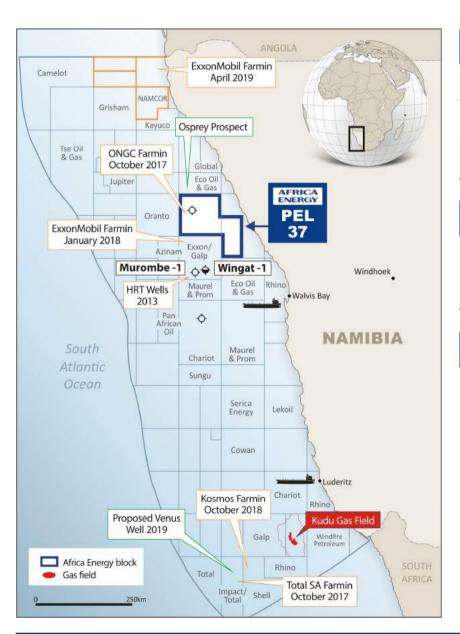




- Proposed drilling location will test both Namagualand and Gazania Prospects
- Gazania Prospect up-dip of proven oil discovery (A-J1)
- Porosity improvement inferred by seismic inversion work

Namibia Overview Attractive Location / Fiscal Terms





History of Oil Industry

Namibia is under-explored. Kudu Gas Field discovered in 1974

Mature oil source proven by HRT wells in 2013 attracted return of major oil companies

Namibia has two major ports to service the oil industry

Recent Country Entrants











State Take < 50%

Fiscal Terms

— Royalty: 5%

— Income Tax: 35%

Additional Profits Tax (APT): levied in 3 tiers, if after-tax rate of return levels achieved, nil for PEL 37 in 2nd and 3rd tiers

After Tax Profit

• Tax Deductible Costs: E&P expenses deductible when incurred, development costs depreciated over time

Other key terms: No state participation/ No carry-forward limitation on losses

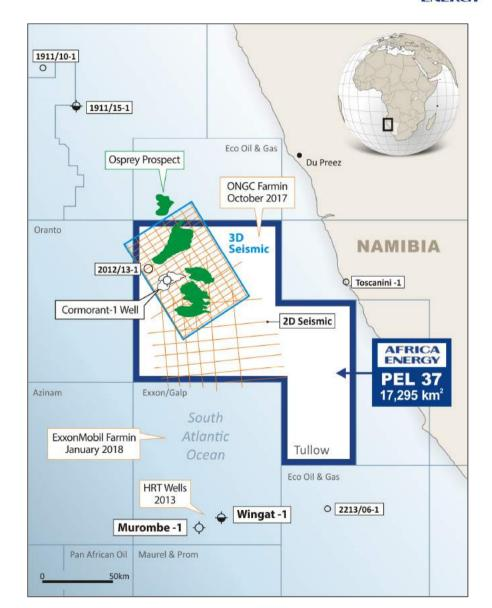
Slide 17 Africa Energy | June 2019

Namibia PEL 37 Significant Resource Potential

AFRICA ENERGY

- Four Cretaceous-age fans identified on 3D seismic
- Mature source rock proven by nearby HRT wells
- Further prospectivity defined to the south with 2D seismic

| Asset Summary | | |
|----------------------------|---------------------------------------------------------------------------------------|--|
| AEC effective interest | 10% ⁽¹⁾ | |
| Partners | Tullow (operator with 35%), ONGC (30%), Pancontinental Namibia (30%), Paragon (5%) | |
| Basin | Walvis Basin | |
| First well | Cormorant-1 | |
| Spud date | September 4, 2018 | |
| Water depth | 548 m | |
| First well prospect size | 124 MMbbl ⁽²⁾ | |
| Well cost | ~\$28 MM | |
| Play type | Submarine fan | |
| Min. commercial field size | ~110 MMbbl at \$60/bbl ⁽³⁾ | |
| Work program to date | 1 well, 3,300 km ² 3D and 1,000 km ² 2D seismic | |
| Seismic data | 3D survey by Polarcus 2014 | |
| Past costs to date | > \$65 MM ⁽³⁾ | |



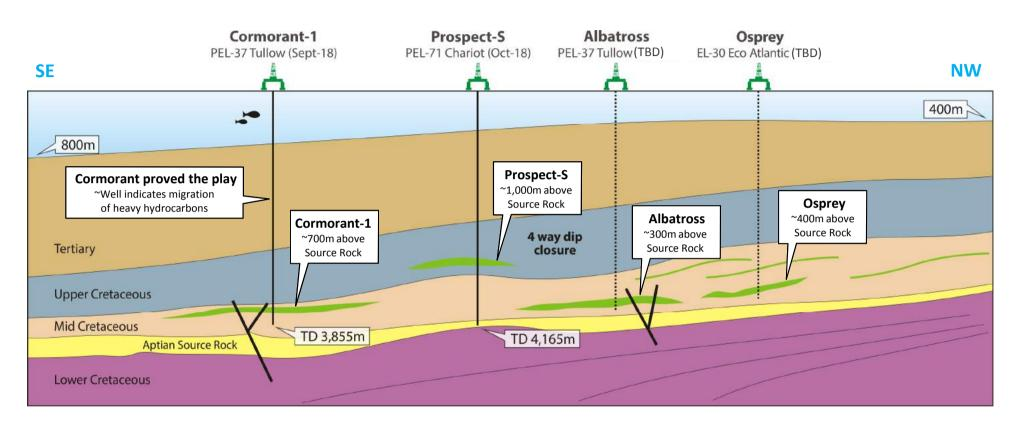
(3) Company estimate.

⁽¹⁾ Africa Energy owns one-third of Pancontinental Namibia, which owns 30% of PEL 37.

⁽²⁾ Best Estimate Prospective Resources - obtained from third party public disclosure and have not been subject to independent audit by the Company.

Namibia PEL 37 Cretaceous Fan Play with Additional Prospectivity





- Cormorant-1 proved fan play and mature source sequence
- Adjacent block, PEL 30, has potential near term well (Osprey Prospect)
- Albatross at same stratigraphic level as Osprey and in close proximity to Mature Aptian source
- Both plays have seismic "soft" responses indicating presence of reservoir facies
- Main risk remains hydrocarbon migration distance; success at Osprey de-risks Albatross

Summary – Platform for Growth



Near-Term, High-Impact Exploration

- Block 11B/12B Discovery with over 1 Bboe potential
- Block 2B Oil basin with existing discovery
- PEL 37 Proven play with additional prospectivity

Team of Oil Finders with Successful Track Record

- Experienced board and senior management
- Technical team with significant exploration success in Africa from Energy Africa / Tullow Oil

Solid Backing

Supportive shareholders from Lundin Group

Good Timing

 Acquired world-class exploration assets during oil price downturn



Cautionary Statements



This presentation has been prepared and issued by and is the sole responsibility of Africa Energy Corp. (the "Company") and its subsidiaries. It comprises the written materials for a presentation to investors and/or industry professionals concerning the Company's business activities. By attending this presentation and/or accepting a copy of this document, you agree to be bound by the following conditions and will be taken to have represented, warranted and undertaken that you have agreed to the following conditions.

The document is being supplied to you solely for your information and for use at the Company's presentation to investors and/or industry professionals concerning the Company's business activities. It is not an offer or invitation to subscribe for or purchase any securities and nothing contained herein shall form the basis of any contract or commitment whatsoever. The information contained in this presentation may not be used for any other purposes.

This presentation contains certain forward-looking information that reflects the current views and/or expectations of management of the Company with respect to its performance, business and future events including statements with respect to financings and the Company's plans for growth and expansion. Such information is subject to a number of risks, uncertainties and assumptions, which may cause actual results to be materially different from those expressed or implied including the risk that the Company is unable to obtain required financing and risks and uncertainties inherent in oil exploration and development activities. Readers are cautioned that the assumptions used in the preparation of such information, such as market prices for oil and gas and chemical products, the Company's ability to explore, develop, produce and transport crude oil and natural gas to markets and the results of exploration and development drilling and related activities, although considered reasonable at the time of preparation, may prove to be imprecise and, as such, undue reliance should not be placed on forward-looking information. The Company assumes no future obligation to update this forward-looking information except as required by applicable securities laws.

Certain data in this presentation was obtained from various external data sources, and the Company has not verified such data with independent sources. Accordingly, no representation or warranty, express or implied, is made and no reliance should be placed on the fairness, accuracy, correctness, completeness or reliability of that data, and such data involves risks and uncertainties and is subject to change based on various factors.

No reliance may be placed, for any purposes whatsoever, on the information contained in this presentation or on its completeness. The Company and its members, directors, officers and employees are under no obligation to update or keep current information contained in this presentation, to correct any inaccuracies which may become apparent, or to publicly announce the result of any revision to the statements made herein except where they would be required to do so under applicable law, and any opinions expressed in them are subject to change without notice, whether as a result of new information or future events. No representation or warranty, express or implied, is given by the Company or any of its subsidiaries undertakings or affiliates or directors, officers or any other person as to the fairness, accuracy, correctness, completeness or reliability of the information or opinions contained in this presentation, nor have they independently verified such information, and any reliance you place thereon will be at your sole risk. Without prejudice to the foregoing, no liability whatsoever (in negligence or otherwise) for any loss howsoever arising, directly or indirectly, from any use of this presentation or its contents or otherwise arising in connection therewith is accepted by any such person in relation to such information.

For additional details on the Company and certain risk factors, please see the Company's Annual Information Form filed on February 28, 2019 under its profile at www.sedar.com.

The resource estimates contained herein are estimates only and there is no guarantee that the estimated resources will be recovered. Volumes of resources have been presented based on a gross interest. Contingent resources are those quantities of petroleum estimated, as of a given date, to be potentially recoverable from known accumulations using established technology or technology under development, but which are not currently considered to be commercially recoverable due to one or more contingencies. Prospective resources are those quantities of petroleum estimated, as of a given date, to be potentially recoverable from undiscovered accumulations by application of future development projects. There is no certainty that it will be commercially viable to produce any portion of the "Contingent Resources" referred to in this presentation. In the case of "Prospective Resources" there is no certainty that any portion of the resources will be discovered, there is no certainty that it will be commercially viable to produce any portion of the resources referred to in this presentation.

Uncertainty Ranges for Resources

Estimates of resource volumes can be categorized according to the range of uncertainty associated with the estimates. Uncertainty ranges are described in the COGE Handbook as low, best and high estimates as follows:

A "low estimate" (1C) is considered to be a conservative estimate of the quantity that will actually be recovered. It is likely that the actual remaining quantities recovered will exceed the low estimate. If probabilistic methods are used, there should be at least a 90% probability (P90) that the quantities actually recovered will equal or exceed the low estimate.

A "best estimate" (2C) is considered to be the best estimate of the quantity that will actually be recovered. It is equally likely that the actual remaining quantities recovered will be greater or less than the best estimate. If probabilistic methods are used, there should be at least a 50% probability (P50) that the quantities actually recovered will equal or exceed the best estimate.

A "high estimate" (3C) is considered to be an optimistic estimate of the quantity that will actually be recovered. It is unlikely that the actual remaining quantities recovered will exceed the high estimate. If probabilistic methods are used, there should be at least a 10% probability (P10) that the quantities actually recovered will equal or exceed the high estimate

Thank You

CONTACT DETAILS

Investor Relations - Canada

Sophia Shane

Email: info@africaenergycorp.com

Tel: +1 (604) 689-7842

Investor Relations - Sweden

Robert Eriksson

Email: reriksson@rive6.ch

Tel: +46 701 11 26 15





Creating Value through Oil Exploration in Africa

www.africaenergycorp.com