AFRICA ENERGY CORP

A LUNDIN GROUP COMPANY

South African Oil & Gas Exploration Champion

August 2021

The Odfiell Deepsea Stavanger rig drilled the Brulpadda-1AX discovery in February 2019 and the

Luiperd-1X discovery in October 2020 on Block

11B/12B offshore South Africa.

Corporate Profile



- Independent oil and gas exploration company
- Backed by the Lundin Group
- Proven technical team from Energy Africa / Tullow Oil
- Brulpadda and Luiperd discoveries on Block 11B/12B
- Low-risk exploration well planned on Block 2B

Retail & Africa Oil Corp. Institutional 34% Lundin Family 6% Board & Management 4%*

*	Includes shares held directly and indirectly by Ashley
	Heppenstall, an advisor to the Board of Directors.

Corporate Snapshot	
AFE/AEC	TSX-V/First North Ticker
C\$0.29 SEK 2.01	Share Price at August 18, 2021
1,396 (1)	Common Shares (million)
42.2	Stock Options (million)
\$320	Market Cap (US\$ million)
\$0	Debt (US\$)
\$13.8	Cash at Jun. 30, 2021 (US\$ million)
8	Number of Employees

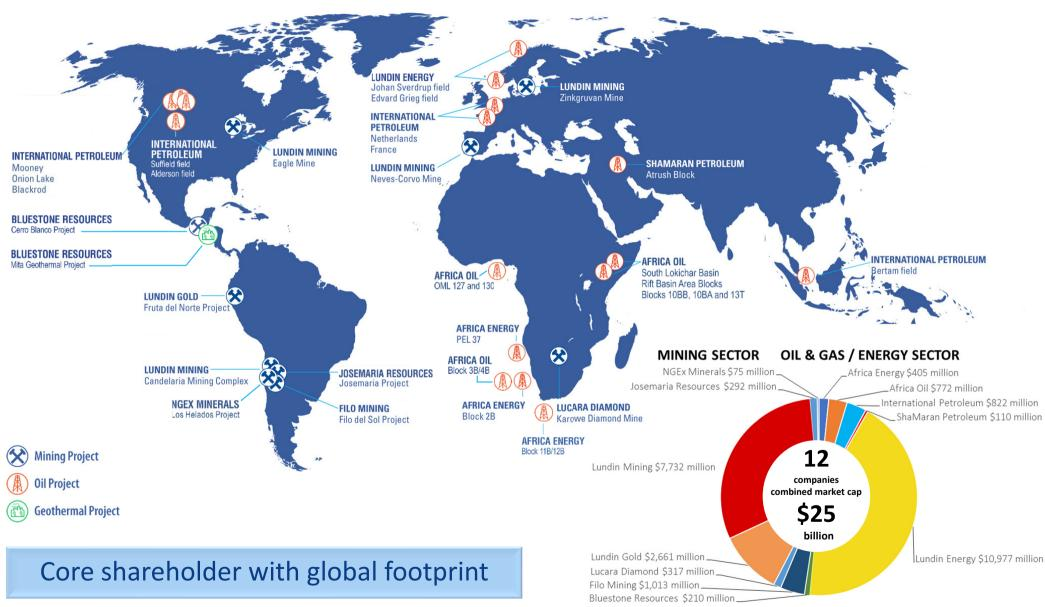
(1) Pending transaction with Arostyle may increase shares outstanding by 64.5 million.

Asset Footprint		
AFRICA ENERGY PEL 37	• Windhoek AMIBIA	BOTSWANA
	AFRICENERO BLOC 2B	EK * LESOTHO
South		SOUTH AFRICA
Atlantic Ocean	Cape Town AFRICENER BLO 11B/1	CA PR
Equity Research		
Arctic Securities	Oslo	Daniel Stenslet

Equity Research		
Arctic Securities	Oslo	Daniel Stenslet
Carnegie Securities	Oslo	Oddvar Bjørgan
Fearnley Securities	Oslo	Jørgen Torstensen
Pareto Securities	Oslo	Tom Erik Kristiansen
SpareBank 1 Markets	Oslo	Teodor Sveen-Nilsen

Lundin Group of Companies





Group market cap information shown in CAD as of August 18, 2021.

Non-Executive Directors





William Lundin, Chairman

- Chief Operating Officer of International Petroleum Corp.
- Previously served in production operation departments at International Petroleum Corp. and BlackPearl Resources Inc.
- Director of ShaMaran Petroleum Corp. and the Lundin Foundation



Keith Hill, Director

- President and CEO of Africa Oil Corp.
- Director of several Lundin Group companies



Siraj Ahmed, Director

- Chief Executive Officer of Impact Oil & Gas Ltd.
- Previously served as General Counsel at Impact Oil & Gas Ltd.



Ian Gibbs, Director

- CFO of Josemaria Resources
- Previously CFO of Africa Oil Corp.
- Director of several Lundin Group companies



Johnny Copelyn, Director

- CEO of Hosken Consolidated Investments Ltd.
- Non-Executive Chairman of Impact Oil & Gas Ltd.
- Former ANC Member of Parliament in South Africa

Seasoned oil and gas veterans that know how to create value

Senior Management






Garrett Soden, President, CEO and Director

- Senior executive in the Lundin Group for over a decade
- Director of several listed natural resource companies



Jan Maier, Vice President Exploration

- 33 years experience in African new venture exploration
- Previously New Business Development Manager and Exploration Manager for the African region at Tullow Oil plc and Energy Africa Ltd.



Jeromie Kufflick, Chief Financial Officer

- Over 20 years financial experience in oil and gas industry
- Canadian Chartered Accountant
- Previously Corporate Controller for Africa Oil Corp.





Strong management team with regional and sector expertise

Slide 5

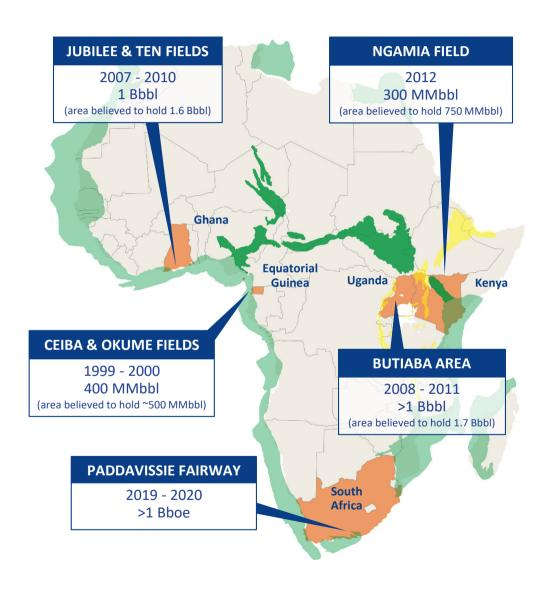
Solid Track Record Five Basin Opening Discoveries in Africa



Technical Team of Geologists and Geophysicists

- Working together across Africa for ~25 years
- Stratigraphic Trap Play and Rift Play expertise
- Major oil discoveries in Ghana, Equatorial Guinea, Uganda and Kenya with Energy Africa / Tullow Oil
- Large gas condensate discoveries offshore South Africa with Africa Energy

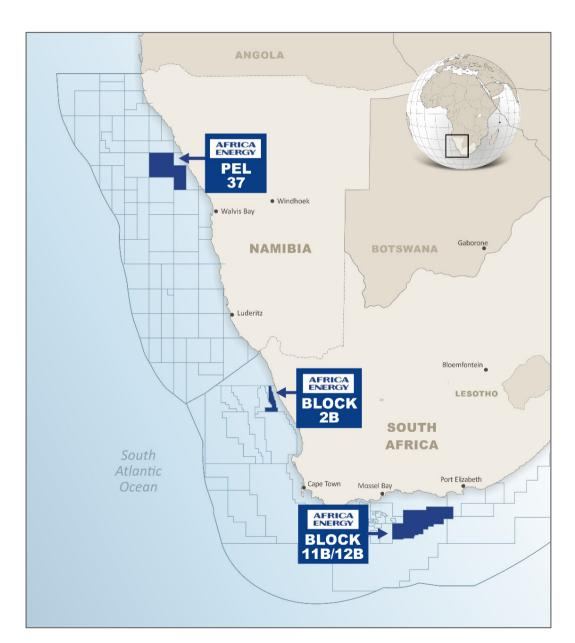
A technical team that knows Africa



Resource numbers obtained from third-party public disclosure and have not been subject to independent audit by the Company.

Asset Overview





Block 11B/12B

- 4.9% effective interest increasing to 10% (1)
- · Operated by Total SA
- Brulpadda and Luiperd discoveries in 2019-2020
- Development studies and gas commercialization
- Assessing feasibility of an Early Production System

Block 2B

- 27.5% participating interest with carried well
- Operated by Azinam Limited
- Proven oil basin with existing discovery from 1988
- Gazania-1 exploration well expected to spud Q4 2021

PEL 37

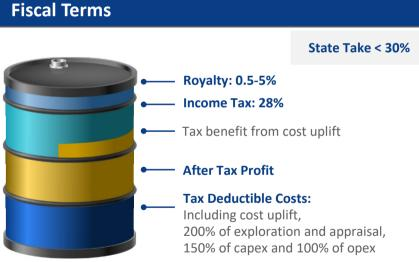
- 14.6% effective interest
- Cormorant-1 proved the play and source in 2018
- Monitoring nearby drilling in 2021-2022
- Seeking an extension to the Exploration License

(1) The Company has an option to acquire the direct 10% interest in Block 11B/12B by issuing 64.5 million shares to Arostyle.

South Africa Overview Attractive Location / Fiscal Terms

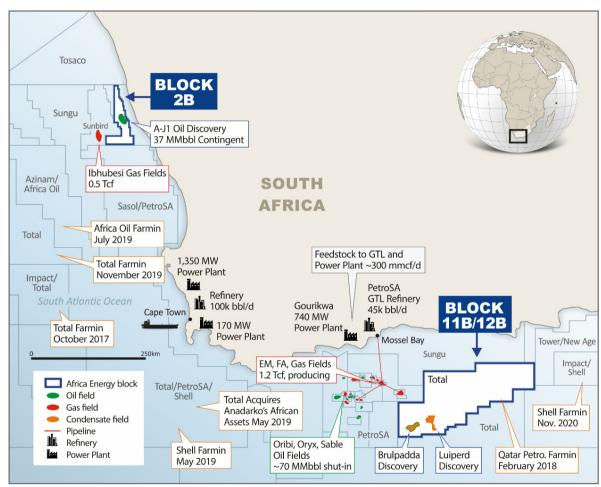






State and Black Economic Empowerment (BEE) Participation:

10% State back-in rights / 10% BEE participation rights (1)



Blocks 2B and 11B/12B have existing discoveries and nearby infrastructure

(1) Draft Upstream Petroleum Resources Development Bill proposes an increase in State Participation from 10% to 20%.

South Africa Block 11B/12BLarge Discoveries with De-Risked Upside

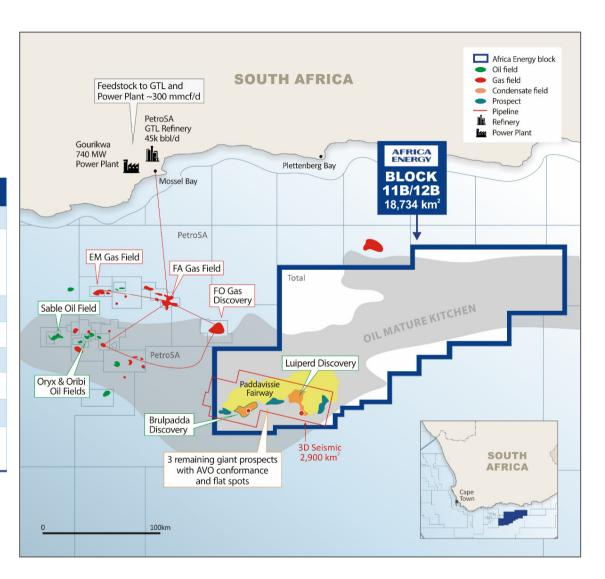


- Two major gas condensate discoveries
- Massive acreage position with substantial upside
- Development studies and gas commercialization
- Assessing feasibility of an Early Production System

Asset Summary		
AEC effective interest	4.9% ⁽¹⁾	
Partners	Total (operator with 45%), Qatar Petroleum (25%), Canadian Natural Resources (20%)	
Basin	Outeniqua Basin	
Discovery wells	Brulpadda-1AX / Luiperd-1X + DST	
Water depth	1,432 m / 1,800 m	
Resources	> 1 Bboe ⁽²⁾	
Play type	Submarine fan	
Current program	Development Studies and Gas Commercialization	

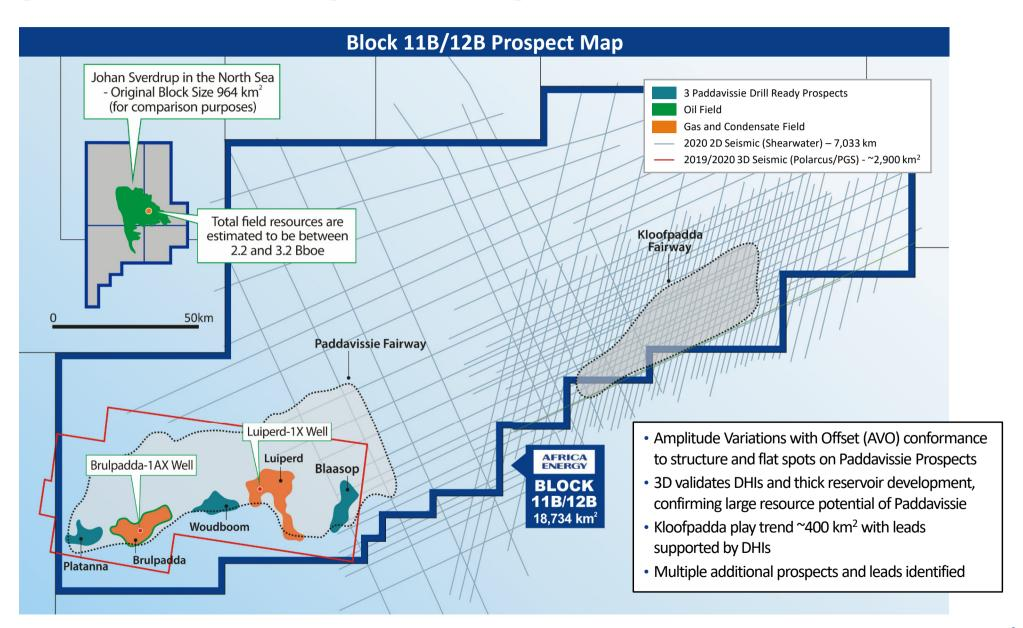
⁽¹⁾ The Company has signed definitive agreements that, subject to approvals and completion, will increase the effective interest in Block 11B/12B to 10%.

⁽²⁾ Resource numbers obtained from third-party public disclosure and have not been subject to independent audit by the Company.



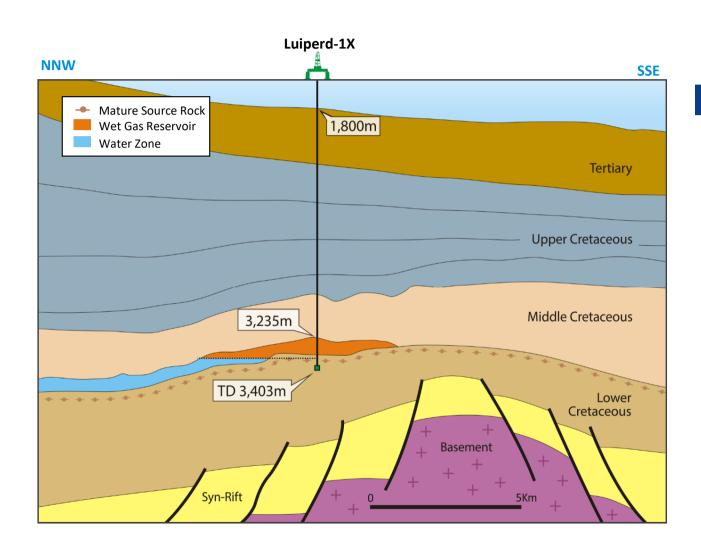
South Africa Block 11B/12B Huge Block with Plenty of Running Room





South Africa Block 11B/12B Luiperd Gas Condensate Discovery



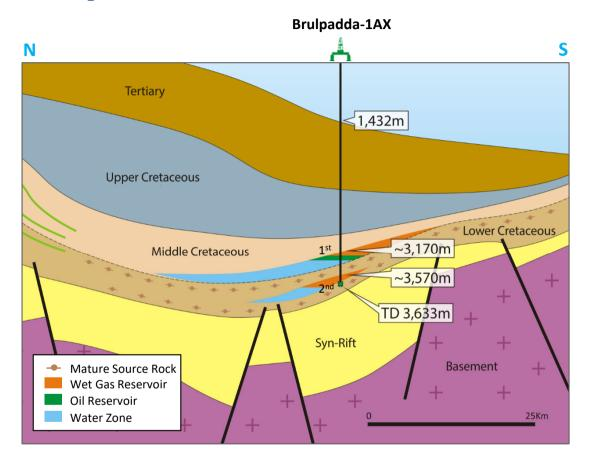


Paddavissie Objective

- 73 meters net gas condensate pay
- Gas down to bottom of reservoir with water contact expected down-dip
- Possible oil rim down-dip
- Significantly de-risks remaining three Paddavissie Prospects
- Drill stem test (DST) flowed 33 MMcfpd natural gas and 4,320 bpd condensate on 58/64" choke
- Reservoir connectivity better than expected
- Absolute open flow (AOF) potential expected to be significantly higher than restricted DST flow rate
- Positive DST results improve development scenario

South Africa Block 11B/12B Brulpadda Gas Condensate and Oil Discovery

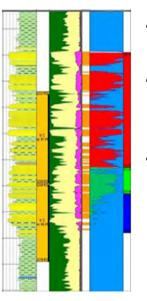




"...Total has opened a new world-class gas and oil play and is well positioned to test several follow-on prospects on the same block."

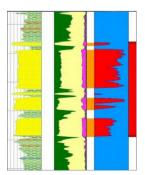
- Total press release, February 7, 2019

Paddavissie Objective (Primary)



- 34 meters net gas condensate pay plus oil pay
- High productivity anticipated given high net-to-gross and good quality of reservoirs
- Significantly de-risks remaining three Paddavissie Prospects

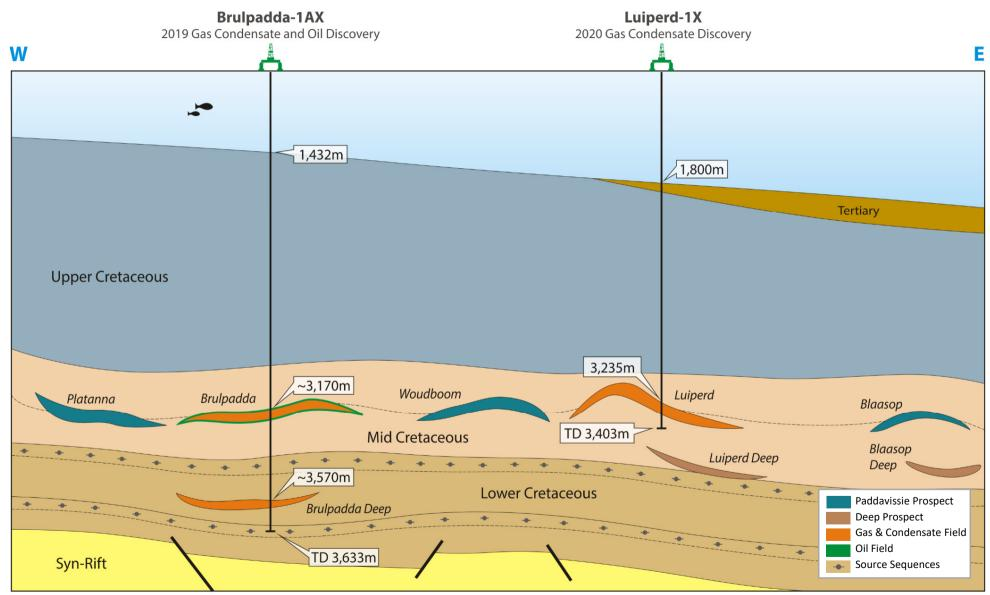
Deep Objective (Secondary)



- 23 meters net gas condensate pay
- High productivity anticipated given high net-to-gross and good quality of reservoirs
- De-risks other prospects and leads
- No oil-water contact encountered

South Africa Block 11B/12B Paddavissie Fairway





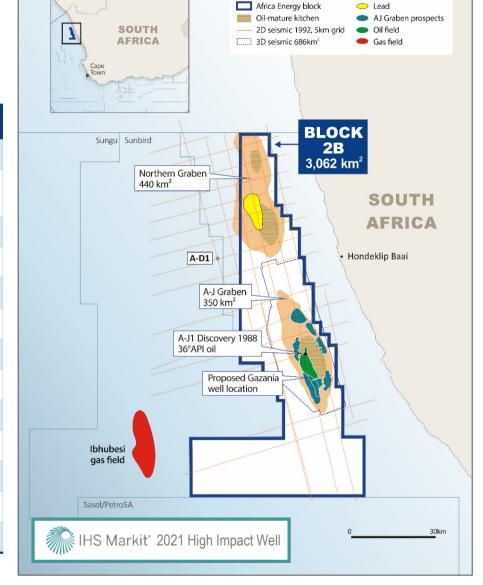
Not to scale

South Africa Block 2B Proven Oil Basin

AFRICA ENERGY

- A-J1 oil discovery in 1988 flowed high-quality oil to surface (36° API)
- · Low-risk exploration well planned up-dip from discovery
- Analogous to Lokichar Basin (Kenya) and Albertine Graben (Uganda)

Asset Summary		
AEC participating interest	27.5%	
Partners	Azinam Limited (operator with 50%), Panoro Energy (12.5%), Crown Energy (10%)	
Basin	Orange Basin	
First well	Gazania-1	
Planned spud date	Q4 2021	
Water depth	150 m	
First well prospect size	> 300 MMbbl ⁽¹⁾	
Well cost estimate	~\$21 MM	
Play type	Rift basin	
Min. commercial field size	< 50 MMbbl at \$60/bbl (2)	
Work program to date	686 km ² of 3D seismic	
Seismic data	3D survey by Western Geco 2013	
Past costs to date	\$14 MM	



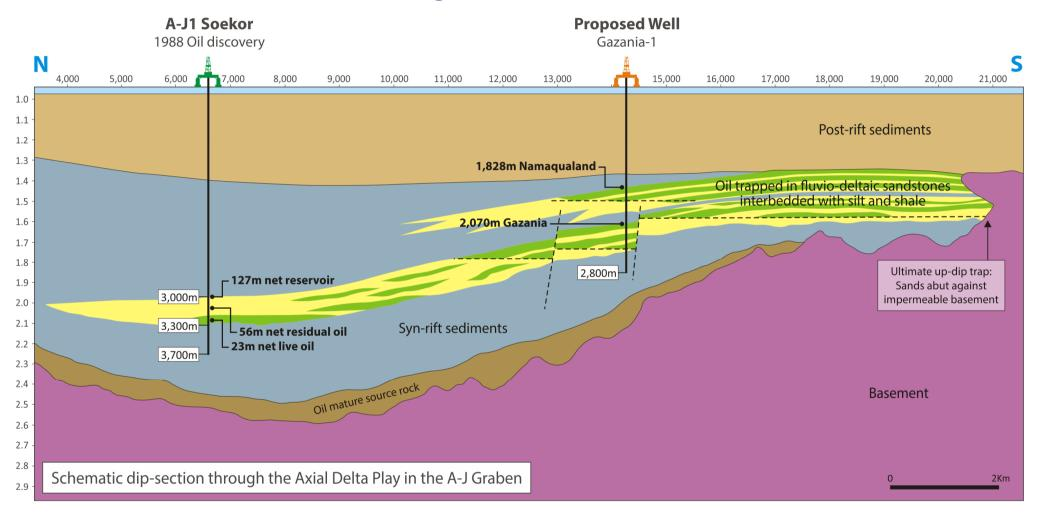
⁽¹⁾ Best Estimate Prospective Resources; 200 MMbbl have been subject to resource assessment by qualified third-party resource auditor.

Slide 14 Africa Energy | August 2021

⁽²⁾ Company estimate.

South Africa Block 2B A-J Graben Axial Delta Play

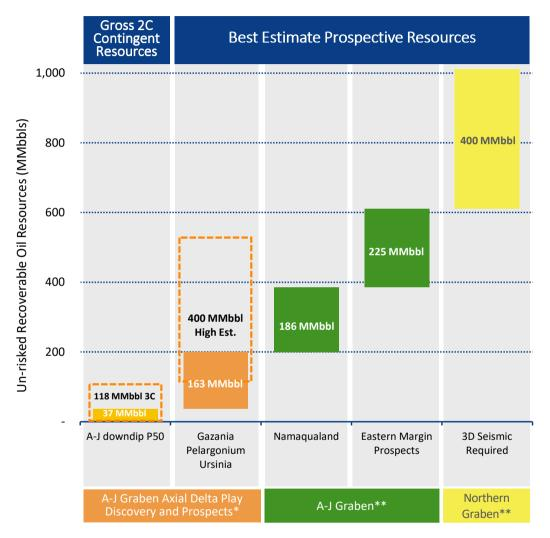


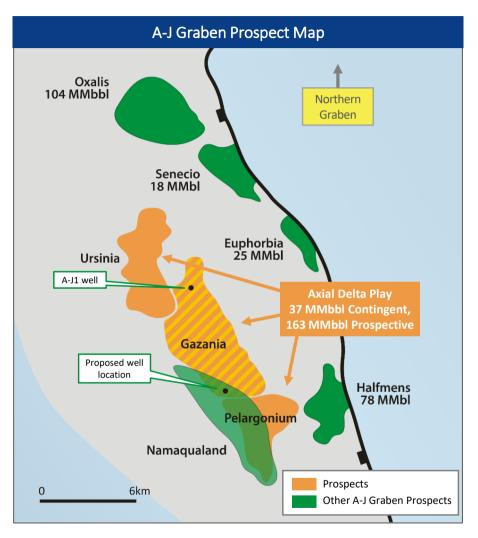


- Proposed drilling location will test both Namaqualand and Gazania Prospects
- Gazania Prospect up-dip of proven oil discovery (A-J1)
- Porosity improvement inferred by seismic inversion work

South Africa Block 2B Contingent & Prospective Resources







^{*} These volumes have been subject to a resource assessment by a qualified third-party resource auditor. These volumes have been disclosed as an arithmetic sum of multiple estimates of contingent and prospective resource, which statistical principles indicate may be misleading as to volumes that may actually be recovered. Readers should give attention to the estimates of individual classes of resources and appreciate the differing probabilities of recovery associated with each class as disclosed in Schedule A of the Company's Annual Information Form filed on Sedar March 24, 2020. All of the Contingent Resources are classified as Development Unclarified.

^{**} These volumes are Company estimates and have not been subject to assessment by a qualified third-party resource auditor.

Summary



World-Class Assets


- Block 11B/12B Commercial threshold achieved
- Block 2B High-impact oil exploration well planned in Q4 2021
- PEL 37 Proven play with additional prospectivity

Proven Team

- Experienced board and senior management
- Technical team with significant exploration success across Africa from Energy Africa / Tullow Oil

Solid Backing

Supportive shareholders from the Lundin Group



The Odfjell Deepsea Stavanger rig on Block 11B/12B offshore South Africa.



Appendix

Slide 18

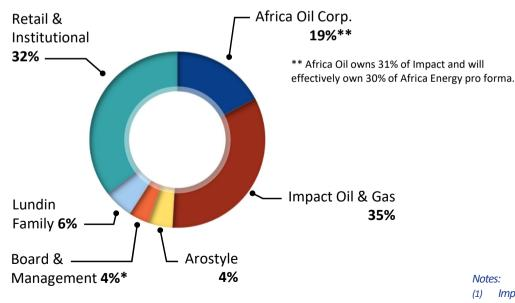
South Africa Block 11B/12B Transactions More Than Double Effective Interest

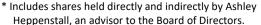


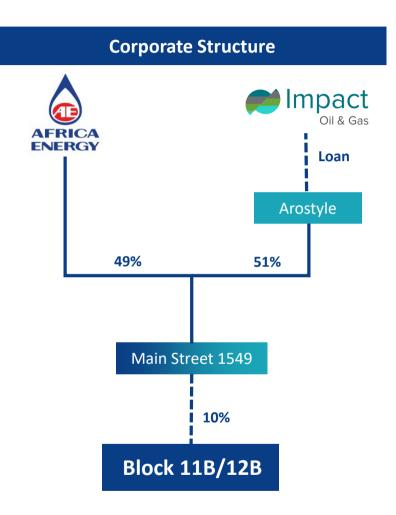
- 1. Impact Transaction Acquisition of Impact's financial interest in Block 11B/12B for 509.1 million shares completed in November 2020
- 2. Arostyle Transaction Mutual put/call option to transfer Main Street's 10% interest in Block 11B/12B to Africa Energy and issue 64.5 million shares

At completion, Africa Energy will hold a direct 10% interest in Block 11B/12B

Pro Forma Share Ownership





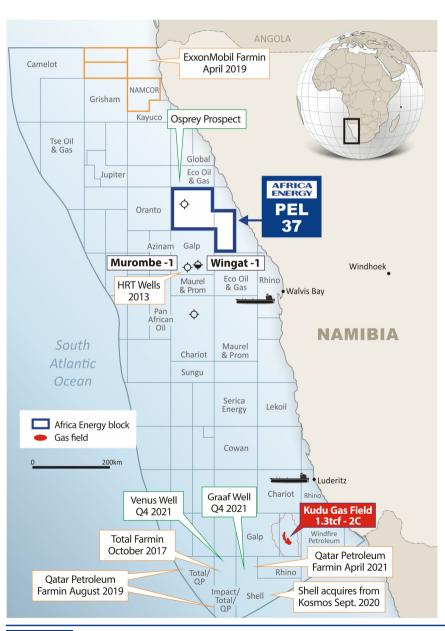


Notes:

- Impact Transaction closed October 22, 2020, and shares were issued on November 12, 2020.
- Arostyle Transaction is subject to South African government approval and Block 11B/12B partner consents and waivers.
- Corporate structure chart is simplified for illustrative purposes.

Namibia Overview Attractive Location / Fiscal Terms





History of Oil Industry

Namibia is under-explored. Kudu Gas Field discovered in 1974

Mature oil source proven by HRT wells in 2013 attracted return of major oil companies

Namibia has two major ports to service the oil industry

Recent Country Entrants









State Take < 50%

Fiscal Terms

— Royalty: 5%

— Income Tax: 35%

Additional Profits Tax (APT): levied in 3 tiers, if after-tax rate of return levels achieved, nil for PEL 37 in 2nd and 3rd tiers

After Tax Profit

• Tax Deductible Costs: E&P expenses deductible when incurred, development costs depreciated over time

Other key terms: No state participation/ No carry-forward limitation on losses

Slide 20 Africa Energy | August 2021

Namibia PEL 37 Significant Resource Potential

AFRICA ENERGY

- Four Cretaceous-age fans identified on 3D seismic
- Mature source rock proven by nearby HRT wells
- Further prospectivity defined to the south with 2D seismic

Asset Summary	
AEC effective interest	14.6% ⁽¹⁾
Partners	Tullow (operator with 51.15%), Pancontinental Namibia (43.85%), Paragon (5%)
Basin	Walvis Basin
First well	Cormorant-1
Spud date	September 4, 2018
Water depth	548 m
First well prospect size	124 MMbbl ⁽²⁾
Well cost	~\$28 MM
Play type	Submarine fan
Min. commercial field size	~110 MMbbl at \$60/bbl ⁽³⁾
Work program to date	1 well, 3,300 km ² 3D and 1,000 km ² 2D seismic
Seismic data	3D survey by Polarcus 2014
Past costs to date	> \$65 MM ⁽³⁾

^{1911/10-1} • 1911/15-1 Eco Oil & Gas Osprey Prospect Du Preez Oranto NAMIBIA Seismic 2012/13-1 O Toscanini -1 Cormorant-1 Well 2D Seismic **AFRICA ENERGY PEL 37** Azinam 17,295 km² South Atlantic Tullow Ocean Eco Oil & Gas HRT Wells 2013 O 2213/06-1 △ Wingat -1 Murombe -1 Pan African Oil Maurel & Prom 50km

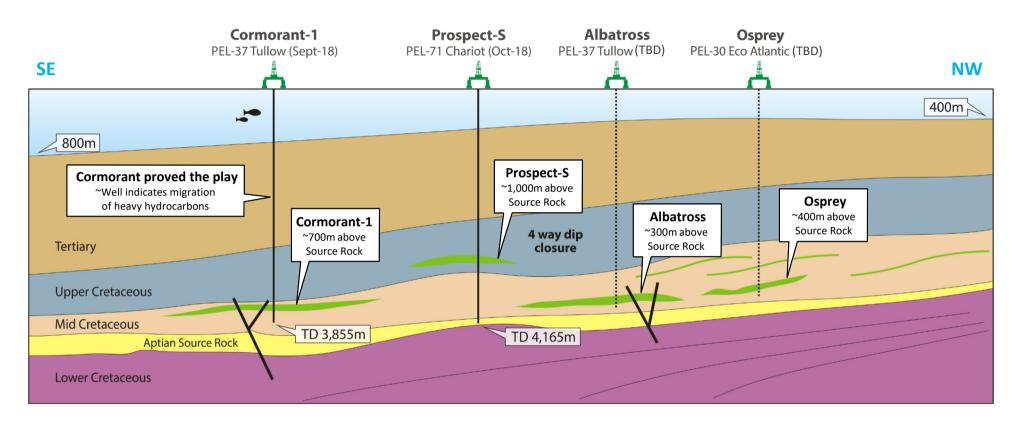
(3) Company estimate.

⁽¹⁾ Africa Energy owns one-third of Pancontinental Namibia, which owns 43.85% of PEL 37.

⁽²⁾ Best Estimate Prospective Resources; obtained from third-party public disclosure and have not been subject to independent audit by the Company.

Namibia PEL 37 Cretaceous Fan Play with Additional Prospectivity





- Cormorant-1 proved fan play and mature source sequence
- Adjacent block, PEL 30, has potential near-term well (Osprey Prospect)
- Albatross at same stratigraphic level as Osprey and in close proximity to Mature Aptian source
- Both plays have seismic "soft" responses indicating presence of reservoir facies
- Main risk remains hydrocarbon migration distance; success at Osprey de-risks Albatross

Cautionary Statements



This presentation has been prepared and issued by and is the sole responsibility of Africa Energy Corp. (the "Company") and its subsidiaries. It comprises the written materials for a presentation to investors and/or industry professionals concerning the Company's business activities. By attending this presentation and/or accepting a copy of this document, you agree to be bound by the following conditions and will be taken to have represented, warranted and undertaken that you have agreed to the following conditions.

The document is being supplied to you solely for your information and for use at the Company's presentation to investors and/or industry professionals concerning the Company's business It is not an offer or invitation to subscribe for or purchase any securities and nothing contained herein shall form the basis of any contract or commitment whatsoever. The information contained in this presentation may not be used for any other purposes.

This presentation contains certain forward-looking information that reflects the current views and/or expectations of management of the Company with respect to its performance, business and future events including statements with respect to financings and the Company's plans for growth and expansion. Such information is subject to a number of risks, uncertainties and assumptions, which may cause actual results to be materially different from those expressed or implied including the risk that the Company is unable to obtain required financing and risks and uncertainties inherent in oil exploration and development activities. Readers are cautioned that the assumptions used in the preparation of such information, such as market prices for oil and gas and chemical products, the Company's ability to explore, develop, produce and transport crude oil and natural gas to markets and the results of exploration and development drilling and related activities, although considered reasonable at the time of preparation, may prove to be imprecise and, as such, undue reliance should not be placed on forward-looking information. The Company assumes no future obligation to update this forward-looking information except as required by applicable securities laws.

Certain data in this presentation was obtained from various external data sources, and the Company has not verified such data with independent sources. Accordingly, no representation or warranty, express or implied, is made and no reliance should be placed on the fairness, accuracy, correctness, completeness or reliability of that data, and such data involves risks and uncertainties and is subject to change based on various factors.

No reliance may be placed, for any purposes whatsoever, on the information contained in this presentation or on its completeness. The Company and its members, directors, officers and employees are under no obligation to update or keep current information contained in this presentation, to correct any inaccuracies which may become apparent, or to publicly announce the result of any revision to the statements made herein except where they would be required to do so under applicable law, and any opinions expressed in them are subject to change without notice, whether as a result of new information or future events. No representation or warranty, express or implied, is given by the Company or any of its subsidiaries undertakings or affiliates or directors, officers or any other person as to the fairness, accuracy, correctness, completeness or reliability of the information or opinions contained in this presentation, nor have they independently verified such information, and any reliance you place thereon will be at your sole risk. Without prejudice to the foregoing, no liability whatsoever (in negligence or otherwise) for any loss howsoever arising, directly or indirectly, from any use of this presentation or its contents or otherwise arising in connection therewith is accepted by any such person in relation to such information.

For additional details on the Company and certain risk factors, please see the Company's Annual Information Form filed on March 24, 2020 under its profile at www.sedar.com.

The resource estimates contained herein are estimates only and there is no guarantee that the estimated resources will be recovered. Volumes of resources have been presented based on a gross interest. Contingent resources are those quantities of petroleum estimated, as of a given date, to be potentially recoverable from known accumulations using established technology or technology under development, but which are not currently considered to be commercially recoverable due to one or more contingencies. Prospective resources are those quantities of petroleum estimated, as of a given date, to be potentially recoverable from undiscovered accumulations by application of future development projects. There is no certainty that it will be commercially viable to produce any portion of the "Contingent Resources" referred to in this presentation. In the case of "Prospective Resources" there is no certainty that any portion of the resources will be discovered. If discovered, there is no certainty that it will be commercially viable to produce any portion of the resources referred to in this presentation.

Uncertainty Ranges for Resources

Estimates of resource volumes can be categorized according to the range of uncertainty associated with the estimates. Uncertainty ranges are described in the COGE Handbook as low, best and high estimates as follows:

A "low estimate" (1C) is considered to be a conservative estimate of the quantity that will actually be recovered. It is likely that the actual remaining quantities recovered will exceed the low estimate. If probabilistic methods are used, there should be at least a 90% probability (P90) that the quantities actually recovered will equal or exceed the low estimate.

A "best estimate" (2C) is considered to be the best estimate of the quantity that will actually be recovered. It is equally likely that the actual remaining quantities recovered will be greater or less than the best estimate. If probabilistic methods are used, there should be at least a 50% probability (P50) that the quantities actually recovered will equal or exceed the best estimate.

A "high estimate" (3C) is considered to be an optimistic estimate of the quantity that will actually be recovered. It is unlikely that the actual remaining quantities recovered will exceed the high estimate. If probabilistic methods are used, there should be at least a 10% probability (P10) that the quantities actually recovered will equal or exceed the high estimate.

Thank You

CONTACT DETAILS

Investor Relations - Canada

Sophia Shane

Email: info@africaenergycorp.com

Tel: +1 (604) 689-7842

Investor Relations - Sweden

Robert Eriksson

Email: reriksson@rive6.ch

Tel: +46 701 11 26 15





Creating Value through Oil and Gas Exploration in Africa

www.africaenergycorp.com