AFRICA ENERGY CORP

Near-Term High-Impact Oil Exploration

August 2018

A LUNDIN GROUP COMPANY

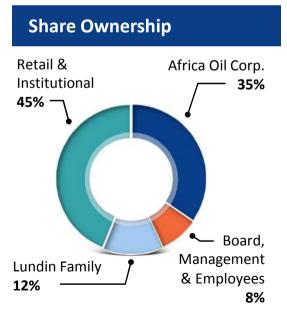




Corporate Profile



- Independent oil exploration company
- Listed on TSX Venture and Nasdaq First North Stockholm
- Focused on under-explored regions in Africa
- Backed by Lundin Group
- Proven technical team from Tullow Oil / Energy Africa
- Three near-term high-impact exploration assets (1)
- Reviewing additional acquisition opportunities



Corporate Snapshot	
AFE/AEC	TSX-V/First North Ticker
C\$0.18 SEK 1.24	Share Price at August 14, 2018
681.6	Common Shares (million)
33.4	Stock Options (million)
\$93.6	Market Cap (US\$ million)
\$0	Debt (US\$)
\$44.1	Cash at June 30, 2018 (US\$ million)
13	Number of Employees

Asset Footprint	
AFRICA ENERGY PEL 37 • Walvis Bay	
NAMIBIA	BOTSWANA Gaborone
AFRICENER BLOO 2B	

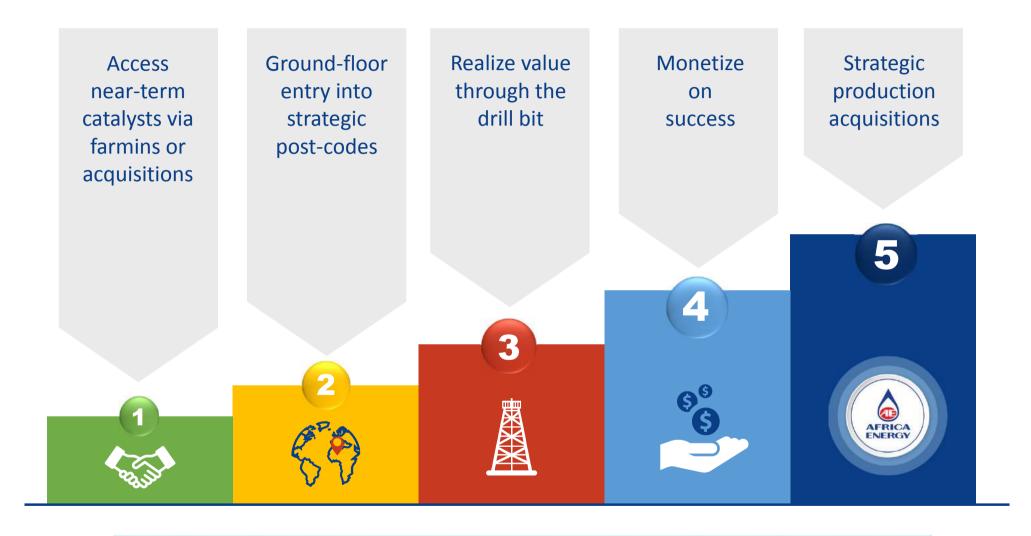
Equity Research			
Pareto Securities	London	Shahin Amini	
Numis Securities	London	Thomas Martin	
SpareBank 1 Markets	Oslo	Teodor Sveen-Nilsen	

(1) Block 11B/12B transaction subject to closing.

Slide 2 Africa Energy | August 2018

Business Model & Strategy





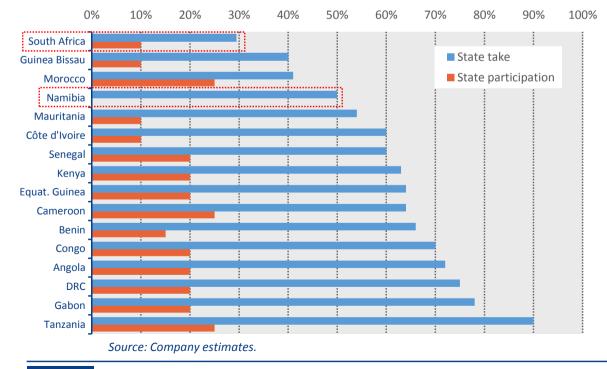
Prove the resource and monetize

Building a Regional African Champion

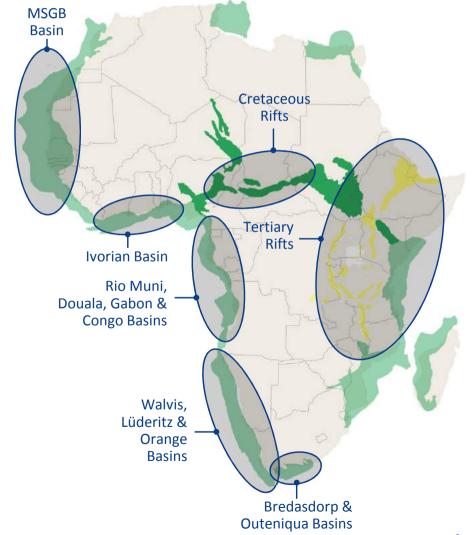


- Focused on frontier regions in Africa
- Building high-quality exploration portfolio of nonoperated minority interests
- May look to acquire producing assets long-term
- Targeting stable countries with solid commercial terms

Net State Take & Participation by Country

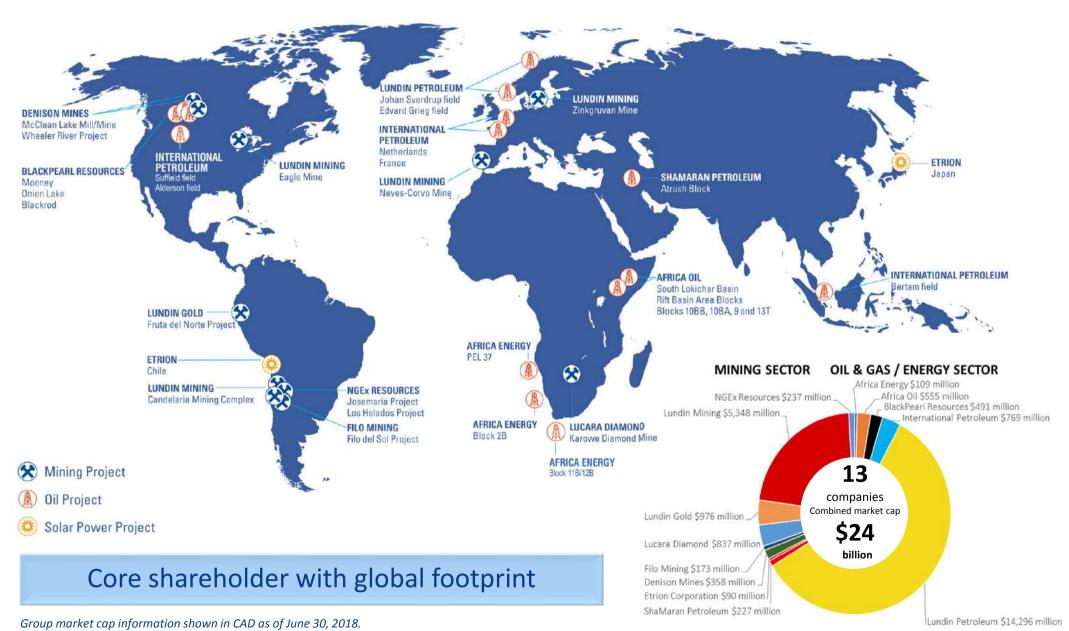


New Venture Focus Areas



Lundin Group of Companies





Lundin Group in Africa







Lundin investment in Africa exceeds \$5 billion

Non-Executive Directors





Ashley Heppenstall, Chairman

- Advisor to the Lundin family and Director of several Lundin Group companies
- Previously President and CEO of Lundin Petroleum AB



Keith Hill, Director

- President and CEO of Africa Oil Corp.
- Director for several Lundin Group companies



John Bentley, Director

- Chairman of Faroe Petroleum plc and Deputy Chairman of Wentworth Resources Ltd.
- · Previously CEO of Energy Africa Ltd.



Ian Gibbs, Director

- CFO of Africa Oil Corp.
- Director for several Lundin Group companies



Adam Lundin, Director

- President and CEO of Filo Mining Corp.
- Previously Co-Head of the London Office for Pareto Securities Ltd.

Seasoned oil and gas veterans that know how to create value

Slide 7 Africa Energy | August 2018

Senior Management






Garrett Soden, President, CEO and Director

- Senior Executive and Board Member with the Lundin Group for over a decade
- Director of several listed natural resource companies
- BSc from London School of Economics and MBA from Columbia Business School



Jan Maier, Vice President Exploration

- 32 years experience in African new venture exploration
- Previously New Business Development Manager and Exploration Manager for the African region at Tullow Oil plc and Energy Africa Ltd.



Jeromie Kufflick, Chief Financial Officer

- 18 years financial experience in oil and gas industry
- Canadian Chartered Accountant
- Previously Corporate Controller for Africa Oil Corp.



Africa Energy office in Cape Town, South Africa.

Technical Team of Geologists and Geophysicists

- Stratigraphic trap play and rift play expertise
- Instrumental in oil discoveries in Ghana, Equatorial Guinea, Uganda and Kenya with Tullow Oil and Energy Africa

Strong management team with regional and sector expertise

Technical Team's Track Record Four Basin Opening Discoveries in Africa

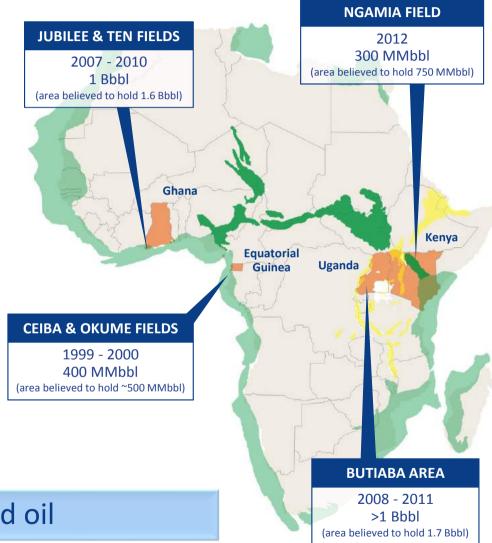


Stratigraphic Trap Play Type:

- Heinz Pferdekamper played major technical role in Jubilee, TEN, Ceiba and Okume discoveries, Atlantic margin of Africa
- Doug Brown and Tobias Tonsing played significant roles in play and resource extensions for onshore and offshore Gabon

Rift Play Type:

- Paul Burden played integral role in discovery of oil in Albertine and Lokichar Rifts, onshore East Africa
- Doug Brown had exploration success in Cretaceous-aged Rifts in offshore Indian and Atlantic regions



A team that knows how to find oil

Resource numbers obtained from third party public disclosure and have not been subject to independent audit by the Company.

Asset Overview – Three Drill-Ready Prospects





PEL 37, offshore Namibia

- 10% effective interest
- Operated by Tullow Oil
- Significant resource potential
- Drilling of Cormorant Prospect planned September 1, 2018

Block 2B, offshore South Africa

- 90% participating interest
- Operated by Africa Energy
- Proven oil basin with existing discovery
- Farmout process with potential well in 2019

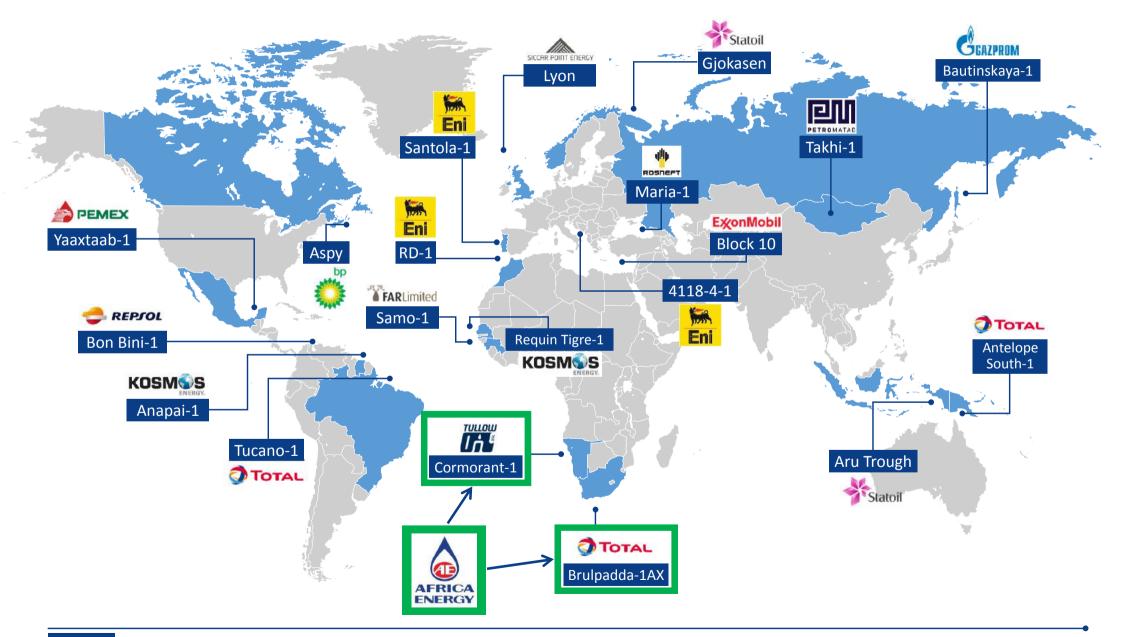
Block 11B/12B, offshore South Africa

- 4.9% effective interest*
- Operated by Total SA
- Huge resource potential, high chance of success
- Drilling of Brulpadda Prospect planned December 2018

*Block 11B/12B transaction subject to closing.

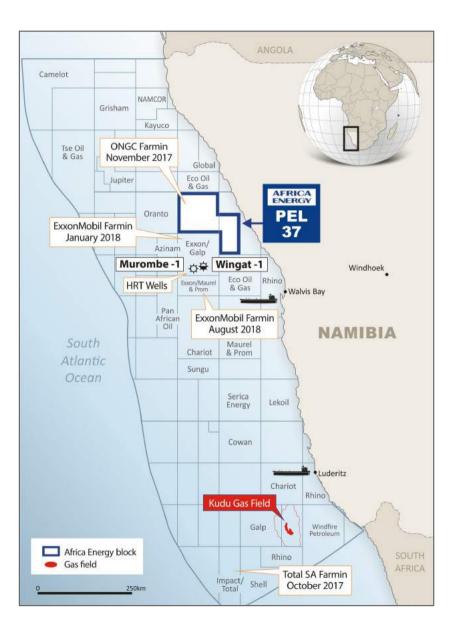
Wood Mackenzie Top-20 Prospects in 2018 New Plays and Large Prospects





Namibia Overview Attractive Location / Fiscal Terms





History of Oil Industry

Namibia is under-explored. Kudu Gas Field discovered in 1974

Good quality mature oil source proven by HRT wells in 2013; attracted return of major oil companies

Namibia has two major ports to service the oil industry

Recent Country Entrants











State Take < 50%

Fiscal Terms

— Royalty: 5%

— Income Tax: 35%

Additional Profits Tax (APT): levied in 3 tiers, if after-tax rate of return levels achieved, nil for PEL 37 in 2nd and 3rd tiers

— After Tax Profit

 Tax Deductible Costs: E&P expenses deductible when incurred, development costs depreciated over time

Other key terms: No state participation/ No carry-forward limitation on losses

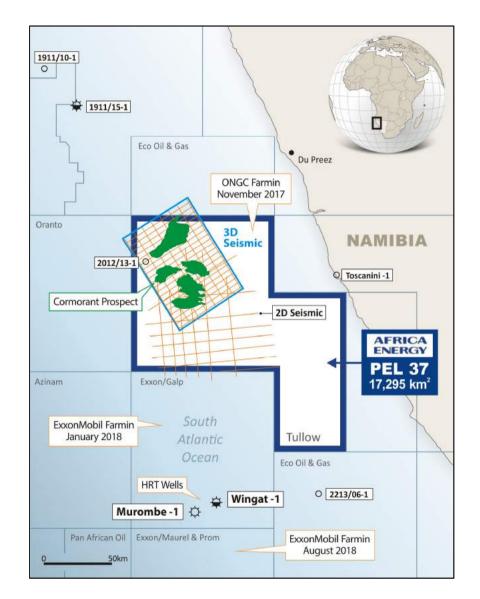
Slide 12 Africa Energy | August 2018

Namibia PEL 37 Significant Resource Potential

AFRICA ENERGY

- Four Cretaceous-age fans identified on 3D seismic
- · Source rock proven by nearby HRT wells
- Best Estimate Prospective Resources of 915 MMbbl (2)
- · Significant follow-on potential in Cormorant success case
- Further upside prospectivity defined to the south with 2D seismic

Asset Summary		
AEC effective interest	10% ⁽¹⁾	
Partners	Tullow (operator with 35%), ONGC (30%), Pancontinental Namibia (30%), Paragon (5%)	
Basin	Walvis Basin	
First well	Cormorant-1	
Planned spud date	September 1, 2018	
Water depth	550 m	
First well prospect size	124 MMbbl ⁽²⁾	
Play type	Submarine fan	
Min. commercial field size	~110 MMbbl at \$60/bbl (3)	
Work program to date	3,300 km ² 3D seismic and 1,000 km ² 2D seismic	
Past costs to date	> \$35 MM ⁽³⁾	



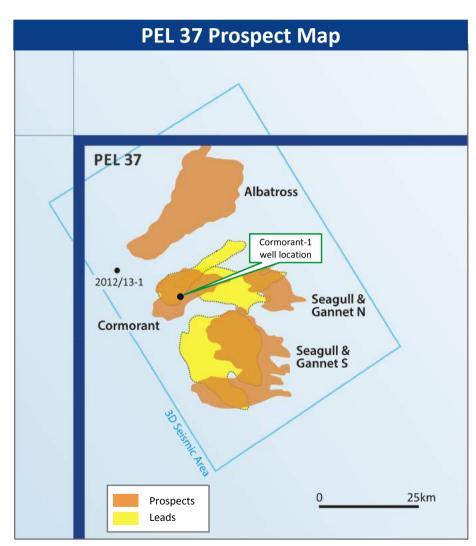
(3) Company estimate.

⁽¹⁾ Africa Energy owns one-third of Pancontinental Namibia, which owns 30% of PEL 37.

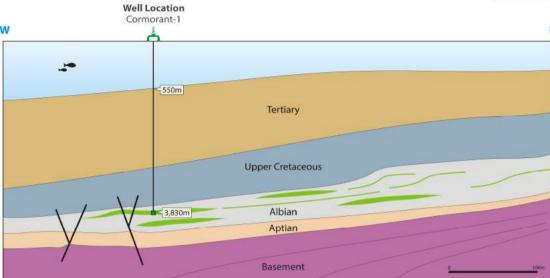
⁽²⁾ Best Estimate Prospective Resources - obtained from third party public disclosure and have not been subject to independent audit by the Company.

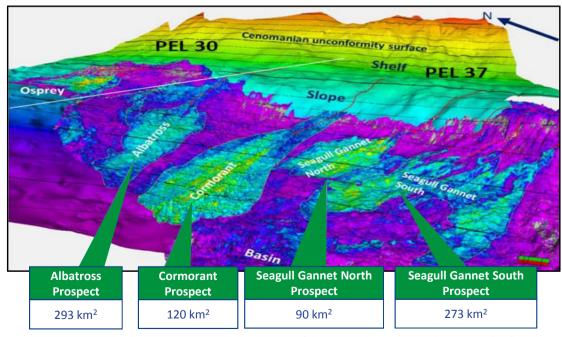
Namibia PEL 37 Four Large Submarine Fans





High amplitude fans overlie mature Albo/Aptian source formations





Note: Colors in graphic above represent the magnitude of the amplitude response rather than scale of prospect.

South Africa Overview Attractive Location / Fiscal Terms





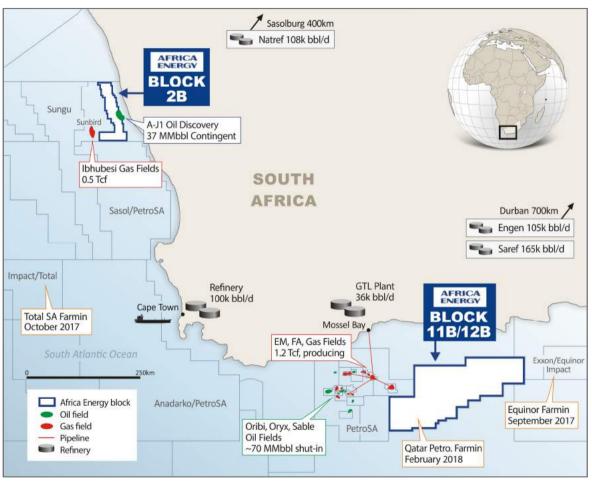
Fiscal Terms

State Take < 30%



State and Black Economic Empowerment (BEE) Participation:

10-20% State back-in rights / 10% BEE participation rights (1)



Blocks 2B and 11B/12B located near existing discoveries and infrastructure

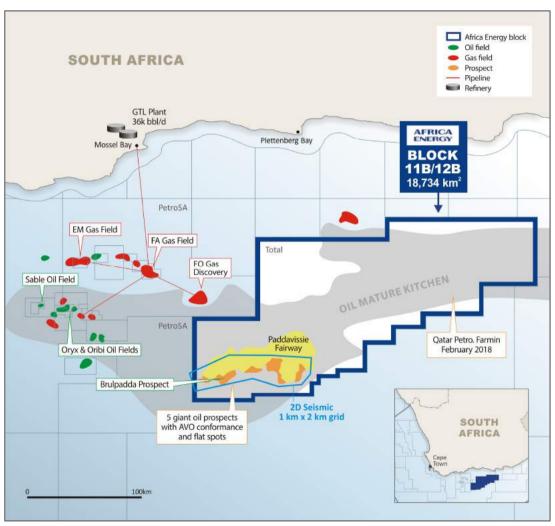
(1) Subject to approval of Mineral and Petroleum Resources Development Act (MPRDA).

South Africa Block 11B/12B Huge Resource Potential with High Chance of Success



- Five Cretaceous-age fans identified on 2D seismic
- Petroleum system proven by nearby oil fields
- Multi-billion-barrel prospectivity (2)
- High likelihood of oil success
- Significant follow-on potential in Brulpadda success case

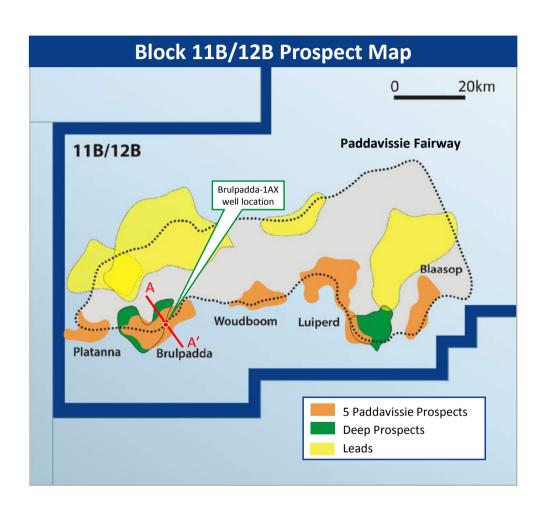
Asset Summary	
AEC effective interest	4.9% ⁽¹⁾
Partners	Total (operator with 45%), Qatar Petroleum (25%), CNRL (20%)
Basin	Outeniqua Basin
First well	Brulpadda 1-AX re-entry well
Planned spud date	December 2018
Water depth	1,431 m
First well prospect size	> 500 MMbbl ⁽²⁾
Play type	Submarine fan
Min. commercial field size	~350 MMbbl at \$60/bbl ⁽³⁾
Work program to date	2,200 km ² 2D seismic and first attempt at Brulpadda well
Past costs to date	> \$150 MM ⁽³⁾



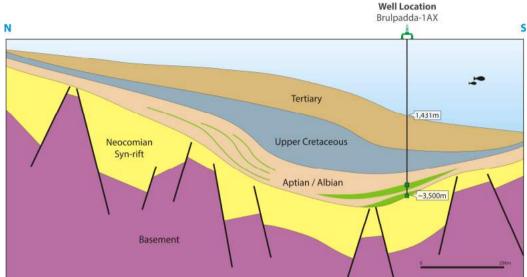
- (1) Africa Energy owns 49% of an entity that will hold 10% in Block 11B/12B. Transaction closing subject to standard conditions, including Government approval.
- (2) Resource numbers obtained from third party public disclosure and have not been subject to independent audit by the Company.
- (3) Company estimate.

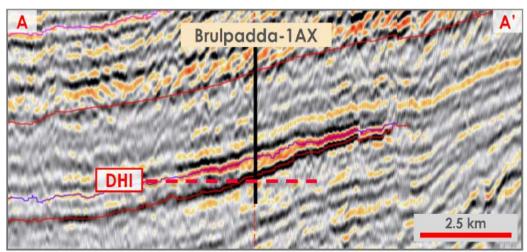
South Africa Block 11B/12B Five Giant Oil Prospects with Seismic Flat Spots





 Direct Hydrocarbon Indicators (DHI) on seismic data:
 Amplitude Variations with Offset (AVO) conformance to structure and flat spots





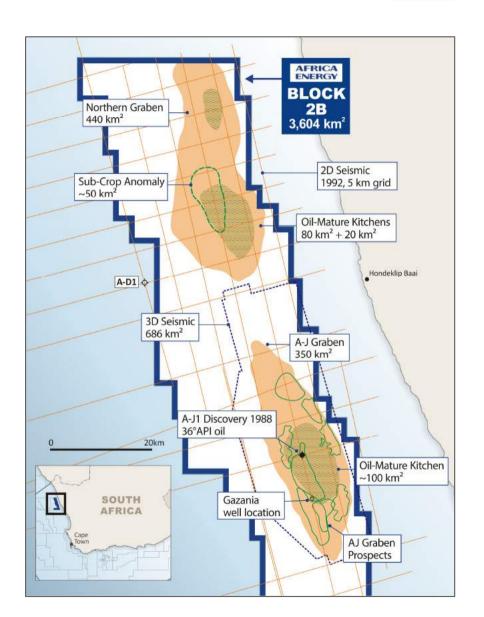
South Africa Block 2B Proven Oil Basin



- Farmout process attracting interest from majors
- Near-term low-risk exploration well planned (~\$20 MM)
- A-J1 oil discovery from 1988 flowed high-quality oil to surface (36° API)
- · Analogous to Lokichar Basin (Kenya) and Albertine Graben (Uganda)
- Best Estimate Prospective Resources of over 600 MMbbl for A-J1
 Graben⁽¹⁾ with additional upside in Northern Graben

Asset Summary		
AEC participating interest	90% (operator)	
Partners	Crown Energy AB (10%)	
Basin	Orange Basin	
First well	Gazania-1	
Planned spud date	Q3 2019	
Water depth	150 m	
First well prospect size	349 MMbbl ⁽¹⁾	
Play type	Rift basin	
Min. commercial field size	< 50 MMbbl at \$60/bbl ⁽²⁾	
Work program to date	686 km ² of 3D seismic	
Past costs to date	\$14 MM	

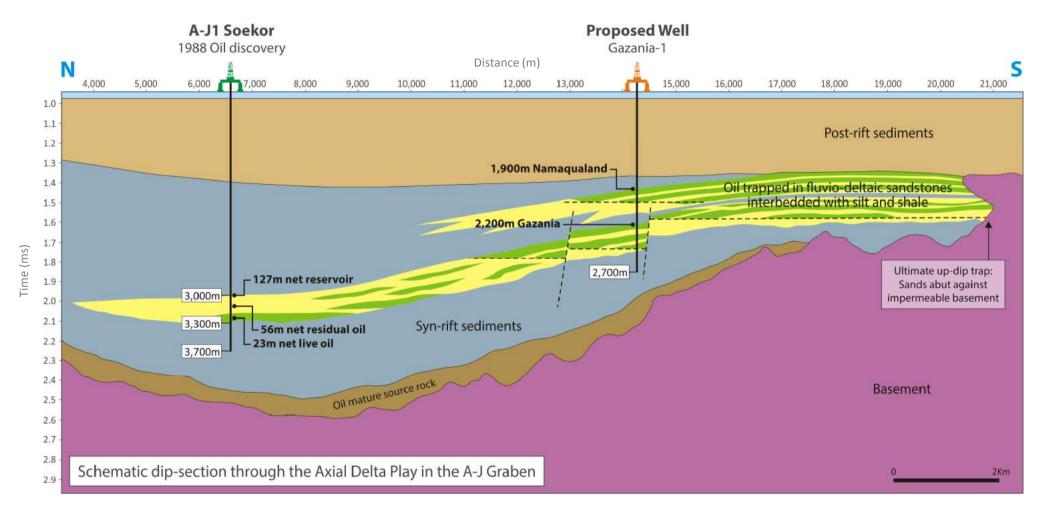
⁽¹⁾ Best Estimate Prospective Resources - 200 MMbbl of have been subject to resource assessment by qualified third party resource auditor.



⁽²⁾ Company estimate.

South Africa Block 2B A-J Graben Axial Delta Play

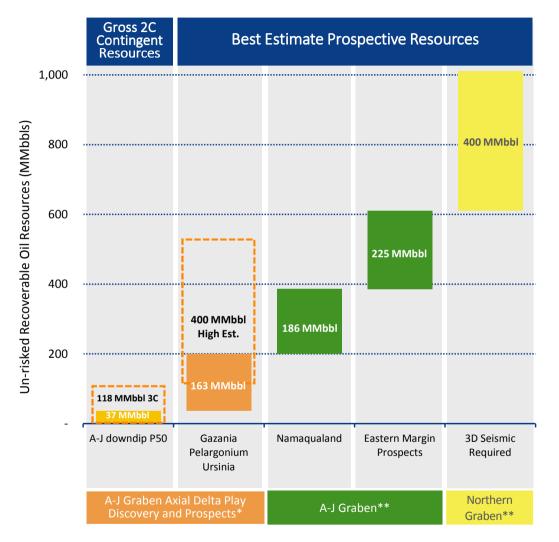


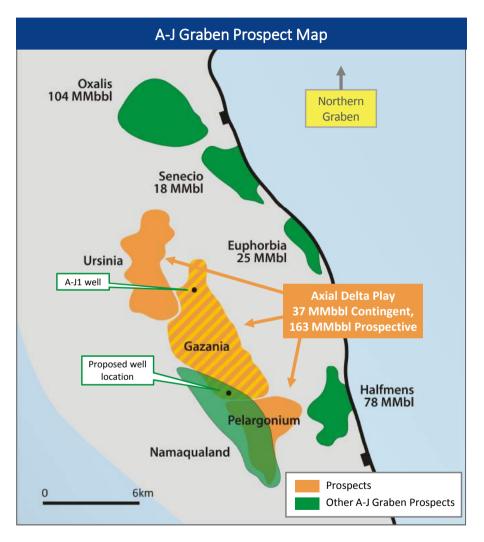


- Proposed drilling location will test both Namaqualand and Gazania Prospects
- Gazania Prospect up-dip of proven oil discovery (A-J1)
- Porosity improvement inferred by seismic inversion work

South Africa Block 2B Contingent & Prospective Resources





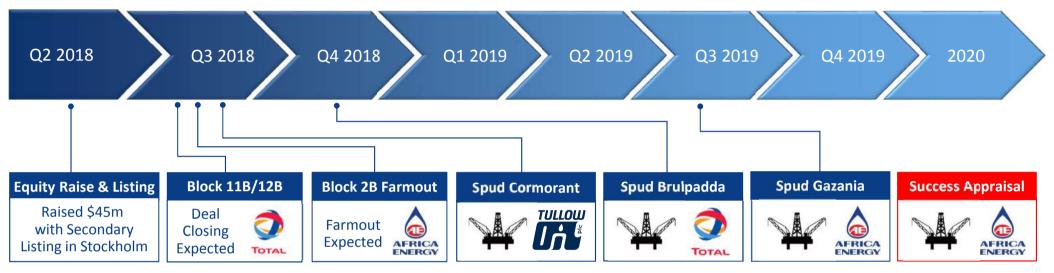


^{*} These volumes have been subject to a resource assessment by a qualified third party resource auditor. These volumes have been disclosed as an arithmetic sum of multiple estimates of contingent and prospective resource, which statistical principles indicate may be misleading as to volumes that may actually be recovered. Readers should give attention to the estimates of individual classes of resources and appreciate the differing probabilities of recovery associated with each class as disclosed in Schedule A of the Company's Annual Information Form filed on Sedar April 23, 2018. All of the Contingent Resources are classified as Development Unclarified.

^{**} These volumes are Company estimates and have not been subject to assessment by a qualified third party resource auditor.

Near-Term Potential Catalysts Strongly Positioned to Deliver Shareholder Value





Future Funding Commitments

- \$5.5 million at spud of Cormorant-1 well on PEL 37 Namibia
- \$6.9 million of past costs for Block 11B/12B South Africa at transaction close
- Brulpadda-1AX well on Block 11B/12B South Africa:
 - Fund 4.9% effective interest in the block; and
 - Carry partners' share of costs up to maximum of \$7.55 million



Odfjell Deepsea Stavanger will drill the Brulpadda Prospect on Block 11B/12B in South Africa in December 2018.

Summary – Platform for Growth



Near-Term, High-Impact Exploration Wells

- PEL 37 Potential upside over a billion barrels
- Block 11B/12B Multi-billion-barrel prospectivity
- Block 2B Proven oil basin with existing discovery

Team of Proven Oil Finders


- Experienced board and senior management
- Technical team with significant exploration success in Africa from Tullow Oil / Energy Africa

Solid Backing

- Supportive shareholders from Lundin Group
- Recently closed \$45 million financing

Good Timing

 Acquired world-class exploration assets during recent oil price downturn



Cautionary Statements



This presentation has been prepared and issued by and is the sole responsibility of Africa Energy Corp. (the "Company") and its subsidiaries. It comprises the written materials for a presentation to investors and/or industry professionals concerning the Company's business activities. By attending this presentation and/or accepting a copy of this document, you agree to be bound by the following conditions and will be taken to have represented, warranted and undertaken that you have agreed to the following conditions.

The document is being supplied to you solely for your information and for use at the Company's presentation to investors and/or industry professionals concerning the Company's business activities. It is not an offer or invitation to subscribe for or purchase any securities and nothing contained herein shall form the basis of any contract or commitment whatsoever. The information contained in this presentation may not be used for any other purposes.

This presentation contains certain forward-looking information that reflects the current views and/or expectations of management of the Company with respect to its performance, business and future events including statements with respect to financings and the Company's plans for growth and expansion. Such information is subject to a number of risks, uncertainties and assumptions, which may cause actual results to be materially different from those expressed or implied including the risk that the Company is unable to obtain required financing and risks and uncertainties inherent in oil exploration and development activities. Readers are cautioned that the assumptions used in the preparation of such information, such as market prices for oil and gas and chemical products, the Company's ability to explore, develop, produce and transport crude oil and natural gas to markets and the results of exploration and development drilling and related activities, although considered reasonable at the time of preparation, may prove to be imprecise and, as such, undue reliance should not be placed on forward-looking information. The Company assumes no future obligation to update this forward-looking information except as required by applicable securities laws.

Certain data in this presentation was obtained from various external data sources, and the Company has not verified such data with independent sources. Accordingly, no representation or warranty, express or implied, is made and no reliance should be placed on the fairness, accuracy, correctness, completeness or reliability of that data, and such data involves risks and uncertainties and is subject to change based on various factors.

No reliance may be placed, for any purposes whatsoever, on the information contained in this presentation or on its completeness. The Company and its members, directors, officers and employees are under no obligation to update or keep current information contained in this presentation, to correct any inaccuracies which may become apparent, or to publicly announce the result of any revision to the statements made herein except where they would be required to do so under applicable law, and any opinions expressed in them are subject to change without notice, whether as a result of new information or future events. No representation or warranty, express or implied, is given by the Company or any of its subsidiaries undertakings or affiliates or directors, officers or any other person as to the fairness, accuracy, correctness, completeness or reliability of the information or opinions contained in this presentation, nor have they independently verified such information, and any reliance you place thereon will be at your sole risk. Without prejudice to the foregoing, no liability whatsoever (in negligence or otherwise) for any loss howsoever arising, directly or indirectly, from any use of this presentation or its contents or otherwise arising in connection therewith is accepted by any such person in relation to such information.

For additional details on the Company and certain risk factors, please see the Company's Annual Information Form filed on April 23, 2018 under its profile at www.sedar.com.

The resource estimates contained herein are estimates only and there is no guarantee that the estimated resources will be recovered. Volumes of resources have been presented based on a gross interest. Contingent resources are those quantities of petroleum estimated, as of a given date, to be potentially recoverable from known accumulations using established technology or technology under development, but which are not currently considered to be commercially recoverable due to one or more contingencies. Prospective resources are those quantities of petroleum estimated, as of a given date, to be potentially recoverable from undiscovered accumulations by application of future development projects. There is no certainty that it will be commercially viable to produce any portion of the "Contingent Resources" referred to in this presentation. In the case of "Prospective Resources" there is no certainty that any portion of the resources will be discovered. If discovered, there is no certainty that it will be commercially viable to produce any portion of the resources referred to in this presentation.

Uncertainty Ranges for Resources

Estimates of resource volumes can be categorized according to the range of uncertainty associated with the estimates. Uncertainty ranges are described in the COGE Handbook as low, best and high estimates as follows:

A "low estimate" (1C) is considered to be a conservative estimate of the quantity that will actually be recovered. It is likely that the actual remaining quantities recovered will exceed the low estimate. If probabilistic methods are used, there should be at least a 90% probability (P90) that the quantities actually recovered will equal or exceed the low estimate.

A "best estimate" (2C) is considered to be the best estimate of the quantity that will actually be recovered. It is equally likely that the actual remaining quantities recovered will be greater or less than the best estimate. If probabilistic methods are used, there should be at least a 50% probability (P50) that the quantities actually recovered will equal or exceed the best estimate.

A "high estimate" (3C) is considered to be an optimistic estimate of the quantity that will actually be recovered. It is unlikely that the actual remaining quantities recovered will exceed the high estimate. If probabilistic methods are used, there should be at least a 10% probability (P10) that the quantities actually recovered will equal or exceed the high estimate

Thank You

CONTACT DETAILS

Investor Relations - Canada

Sophia Shane

Email: info@africaenergycorp.com

Tel: +1 (604) 689-7842

Investor Relations - Sweden

Robert Eriksson

Email: reriksson@rive6.ch

Tel: +46 701 11 26 15





Creating Value Through Oil Exploration in Africa

www.africaenergycorp.com